# **YOU INVEST GREEN solid**

### Jointly owned fund pursuant to the InvFG

Annual Report 2022

## Contents

General Information about the Investment Firm	
Development of the Fund	
Method of Calculating the Global Exposure	5
Asset Allocation	5
Comparative Overview	6
Disbursement/Payment	7
Income Statement and Changes in Fund Assets	
Statement of Assets and Liabilities as of 31 December 2022	
Remuneration Policy	
Audit Report*	
Annex Sustainability-Related Information	
Fund Rules	

## **General Information about the Investment Firm**

The company	Erste Asset Management GmbH Am Belvedere 1, A-1100 Vienna Telephone: +43 05 0100-19777, fax: +43 05 0100-919777
Registered capital	EUR 2.50 million
Shareholders	Erste Group Bank AG (64.67%) Erste Bank der österreichischen Sparkassen AG (22.17%) Steiermärkische Bank und Sparkassen Aktiengesellschaft (3.30%) Tiroler Sparkasse Bankaktiengesellschaft Innsbruck (1.74%) DekaBank Deutsche Girozentrale, Frankfurt (1.65%) "Die Kärntner" Trust-Vermögensverwaltungsgesellschaft m. b. H. & Co KG (1.65%) Salzburger Sparkasse Bank Aktiengesellschaft (1.65%) Sieben Tiroler Sparkassen Beteiligungsgesellschaft m. b. H. (1.65%) NÖ-Sparkassen Beteiligungsgesellschaft m. b. H. (0.76%) VIENNA INSURANCE GROUP AG Wiener Versicherung Gruppe (0.76%)
Supervisory Board	Rudolf SAGMEISTER (Chairman) Manfred BARTALSZKY (from 16.02.2022) Maximilian CLARY UND ALDRINGEN (from 16.02.2022) Harald GASSER Gerhard GRABNER Harald Frank GRUBER Oswald HUBER (Deputy Chairman – from 21.09.2022) Radovan JELASITY Robert LASSHOFER (until 16.02.2022) Ertan PISKIN (from 10.10.2022) Peter PROBER Rupert RIEDER (until 21.09.2022) Gabriele SEMMELROCK-WERZER Reinhard WALTL Gerald WEBER Appointed by the Works Council: Martin CECH Regina HABERHAUER Heinrich Hubert REINER Peter RIEDERER Nicole WEINHENGST Manfred ZOUREK
Managing directors	Heinz BEDNAR Winfried BUCHBAUER Peter KARL Thomas KRAUS
Prokuristen (proxies)	Karl FREUDENSCHUSS Manfred LENTNER Günther MANDL Gerold PERMOSER Magdalena REISCHL Oliver RÖDER
State commissioners	Wolfgang EXL (from 01.09.2022) Walter MEGNER (until 28.02.2022) Angelika SCHÄTZ (from 01.03.2022) Wolfgang TRISKO (until 14.05.2022)
Auditor	Ernst & Young Wirtschaftsprüfungsgesellschaft m.b.H.
Depositary bank	Erste Group Bank AG

### Dear Unit-holder,

We are pleased to present you the following annual report for the YOU INVEST GREEN solid jointly owned fund pursuant to the InvFG for the accounting year from 1 January 2022 to 31 December 2022.

We would also like to inform you that the name of the fund was changed from YOU INVEST solid to YOU INVEST GREEN solid as of 28 July 2022.

The companies managing the sub-funds contained in the Fund that are not managed by the Investment Firm assessed management fees ranging between 0.08% and 1.50%. No front-end surcharges were charged for the purchase of the units in these funds.

Even as the COVID-19 pandemic spreads, we are not losing sight of our responsibility to manage the assets entrusted to our care in a manner that maintains our ability to act on the capital markets and that enables us to make the best possible allocation decisions.

Modern technology also allows us to meet these obligations in full via teleworking.

### **Development of the Fund**

The 2022 calendar year was a very challenging period for the capital markets. It was already apparent at the start of the year that the most important central banks would be changing their policy course. Due to the strong overall economic demand after the lifting of the COVID restrictions, the markets saw production and supply bottlenecks. The resulting higher inflation fuelled expectations that the central banks would scale back their extremely expansive policies and react to the new economic conditions with key rate hikes. Some emerging countries reacted earlier while the US Fed began its rate hike cycle in March and then continued it with 0.5% steps. The end of February brought what was doubtless the most pivotal event of the year, the Russian invasion of Ukraine. The impacts on the energy markets and thus on the prices of various commodities were enormous. Consumer price inflation in the USA rose to a high of 9.1% while it reached around 10% in the Eurozone. The reaction of the capital markets to these developments was significant and negative. This was compounded by fears that the interest rate hikes could cause a steep economic decline, with commensurate negative impacts on corporate earnings.

Global equities posted a downtrend of nearly 20% in currency hedged terms, and most categories of bonds suffered losses of 10% to 20%. In the equities segment, growth shares were hit hard in particular due to the marked increase in yields. Shares with higher dividends did somewhat better in comparison. Eurozone government bonds took another substantial hit in December after the ECB affirmed its intention to make further interest rate hikes. The asset class posted a loss of just over 18% for the year. Only commodities, peripheral markets like Chinese government bonds, and some currencies such as USD versus EUR turned in positive performance.

YOU INVEST GREEN solid is managed as a fund-of-funds, and the strategy described below was implemented through holdings in suitable investment funds. A material change in the investment policy was the focus on a sustainable investment style. This meant an increasing shift to the use of investment funds that qualify as sustainable. The equities allocation was raised slightly in early February, scaled back somewhat after that, and then left unchanged for the remainder of the year. Within the shares, the US market and more defensive market segments such as quality stocks were preferred for large parts of the year. Growth shares delivered rather sub-par performance over the year as a whole while energy and commodities names posted better performance due to the higher commodity prices. The emerging markets only played a minor role. A defensive positioning was adopted in the bond segment by holding a relatively large position in money market and near-money market funds. The money market share was reduced in autumn after the majority of the rise in yields, with the capital then being invested in various segments of the bond market such as Eurozone government bonds and corporate bonds. During the switch to a sustainable investment style, funds pursuing alternative strategies and US government bonds were sold. Forward exchange agreements were concluded to hedge against currency risks arising especially from the investments in shares. The Fund generated a loss of 10.45% for the reporting period, above all due to the poor performance of the bond markets.

Further information on the environmental/social characteristics of the Fund can be found in the annex "Sustainability-Related Information" in this annual report.

### Method of Calculating the Global Exposure

Method of calculating the global exposure:		Commitment approach
Reference assets used	:	-
Value at risk:	Lowest value: Average value: Highest value:	- - -
Model used:		-
Leverage* when using	the value-at-risk calculation method:	-
Leverage** according Measurement and Rep	to § 4 of the 4 <sup>th</sup> Derivatives Risk porting Regulation:	-

\* Total nominal values of derivative instruments without taking into account offsetting and hedging (item 8.5. Schedule B InvFG 2011).

\*\* Total derivative risk taking offsetting and hedging into account = total of the equivalent values of the underlying assets as a percentage of the fund assets.

### **Asset Allocation**

	As of 31.12.2022	
	EUR millions	%
Investment certificates		
EUR	98.3	97.13
USD	2.0	2.00
Transferable securities	100.4	99.13
Forward exchange agreements	0.2	0.16
Bank balances	0.7	0.71
Dividend entitlements	0.0	0.00
Interest entitlements	0.0	0.00
Other deferred items	-0.0	-0.00
Fund assets	101.2	100.00

### **Comparative Overview**

Accounting year	Fund assets
2020	168,777,634.58
2021	137,278,708.33
2022	101,237,537.16

General information about performance:

The performance of unit categories with no outstanding units at the end of the reporting period or no outstanding units during the reporting period is generally based on the dividend-adjusted performance of the overall fund. In these cases, the performance is not reported below.

When a unit category is issued during the reporting period, the performance and reinvestment are calculated from the point in time that the unit category is launched. Because of this and possible other fees and currency classes, the performance and reinvestment of this unit category differ from those of comparable unit categories.

The performance is determined assuming the reinvestment of all paid dividends and amounts at their nominal value on the day of disbursement.

Accounting				Calculated	Dividend dis-	Re-	Develop-
vear	Fund type	ISIN	ren-	value per	bursement/	invest-	ment in
year			су	unit	payment	ment	per cent
2020	Dividend-bearing units	AT0000A11FD5	EUR	104.59	0.9500	0.0000	2.64
2021	Dividend-bearing units	AT0000A11FD5	EUR	105.23	1.7500	1.6310	1.54
2022	Dividend-bearing units	AT0000A11FD5	EUR	92.60	1.0000	0.0000	-10.45

Accounting	Fund type	ISIN	Cur- ren-	Calculated value per	Dividend dis- bursement/	Re- invest-	Develop- ment in
year			су	unit	payment	ment	per cent
2020	Non-dividend-bearing units	AT0000A11FF0	EUR	114.40	0.0000	0.0000	2.66
2021	Non-dividend-bearing units	AT0000A11FF0	EUR	116.16	0.7741	3.0726	1.54
2022	Non-dividend-bearing units	AT0000A11FF0	EUR	103.30	0.0000	0.0000	-10.45

Accounting	Fund type	ISIN	Cur- ren-	Calculated value per	Dividend dis- bursement/	Re- invest-	Develop- ment in
year			су	unit	payment	ment	per cent
2020	KESt-exempt non- dividend-bearing units	AT0000A11FG8	EUR	116.06	-	0.0000	2.65
2021	KESt-exempt non- dividend-bearing units	AT0000A11FG8	EUR	117.85	-	3.4738	1.54
2022	KESt-exempt non- dividend-bearing units	AT0000A11FG8	EUR	105.52	-	0.0000	-10.46

### **Disbursement/Payment**

The following disbursement or payment will be made for the accounting year from 1 January 2022 to 31 December 2022. The coupon-paying bank is obligated to withhold capital gains tax from this disbursement if the respective investor is not exempt from the payment of this tax.

The disbursement or payment will be effected on or after 3 April 2023 at

Erste Group Bank AG, Vienna,

and the respective bank managing the Unit-holder's securities account.

Fund type	ISIN	Currency	Dividend disbursement/ payment		KESt with option declaration	KESt w/o option declaration	Reinvestment
Dividend-bearing units	AT0000A11FD5	EUR	1.0000		0.0922	0.0922	0.0000
Non-dividend- bearing units	AT0000A11FF0	EUR	0.0000		0.0000	0.0000	0.0000
KESt-exempt non- dividend-bearing units	AT0000A11FG8	EUR	-	*	-	-	0.0000

\* Pursuant to the penultimate sentence of § 58 (2) of the Austrian Investment Fund Act, no capital gains tax will be paid.

### **Income Statement and Changes in Fund Assets**

### **<u>1. Value Development over the Accounting Year (Fund Performance)</u></u>**

Calculation according to the OeKB method per unit in the unit currency not accounting for a front-end surcharge

The performance of unit categories with no outstanding units at the end of the reporting period or no outstanding units during the reporting period is generally based on the dividend-adjusted performance of the overall fund. In these cases, the "performance", the "net earnings per unit", and the "total value including (notional) units gained through disbursement/payment" are not reported in the following.

When a unit category is issued during the reporting period, the performance is calculated from the point in time that the unit category is launched. Because of this and possible other fees and currency classes, the performance of this unit category differs from that of comparable unit categories.

AT0000A11FD5 dividend-bearing units EUR	
Unit value at the beginning of the reporting period (317,303.785 units)	105.23
Disbursement/payment on 30.03.2022 (corresponds to roughly 0.0176 units at a calculated value of 99.71)	1.7500
Unit value at the end of the reporting period (260,805.417 units)	92.60
Total value including (notional) units gained through dividend disbursement/payment	94.23
Net earnings per unit	-11.00
Value development of one unit in the period	-10.45%

AT0000A11FF0 non-dividend-bearing units EUR	
Unit value at the beginning of the reporting period (302,953.985 units)	116.16
Disbursement/payment on 30.03.2022 (corresponds to roughly 0.0070 units at a calculated value of 111.22)	0.7741
Unit value at the end of the reporting period (252,378.093 units)	103.30
Total value including (notional) units gained through dividend disbursement/payment	104.02
Net earnings per unit	-12.14
Value development of one unit in the period	-10.45%

AT0000A11FG8 KESt-exempt non-dividend-bearing units EUR	
Unit value at the beginning of the reporting period (582,892.263 units)	117.85
Disbursement/payment	0.0000
Unit value at the end of the reporting period (483,410.026 units)	105.52
Total value including (notional) units gained through dividend disbursement/payment	105.52
Net earnings per unit	-12.33
Value development of one unit in the period	-10.46%

### 2. Fund Result

a. Realised fund result			
Ordinary fund result			
Income (without profit or loss from price changes)			
Interest income (excluding income adjustment)	566,441.61		
Dividend income	70,573.11		
Other income 8)	1,219.87		
Total income (without profit or loss from price change	s)	638,234.59	
Interest paid		- 5,461.51	
Expenses			
Fees paid to Investment Firm	- 312,254.01		
Costs for the financial auditor and tax consultation	- 5,332.00		
Publication costs	- 18,023.24		
Securities account fees	- 34,046.53		
Depositary bank fees	- 24,966.28		
Costs for the external consultant	0.00		
Performance fee	-		
Total expenses		- 394,622.06	
Compensation for management costs from sub-funds	1)	4,993.19	
Ordinary fund result (excluding income adjustment)			243,144.21
Realised profit or loss from price changes 2) 3)			
Realised gains 4)		4,431,700.48	
Realised losses 5)	-	- 14,117,433.51	
Realised profit or loss from price changes (excluding	income adjustment)		- 9,685,733.03
Realised fund result (excluding income adjustment)			- 9,442,588.82
b. Unrealised profit or loss from price changes 2) 3)			
Changes in the unrealised profit or loss from price chan	ges 7)		- 3,825,589.59
Result for the reporting period 6)			- 13,268,178.41
c. Income adjustment			
Income adjustment for income in the period			660,060.76
Income adjustment for profit carried forward from divide	end-bearing units		- 95,798.66
Overall fund result			- 12,703,916.31

### **3. Changes in Fund Assets**

Fund assets at the beginning of the reporting period	137,278,708.33
Disbursement/payment in the accounting year	- 742,190.56
Issue and redemption of units	- 22,595,064.30
Overall fund result	
(The fund result is shown in detail under item 2.)	- 12,703,916.31
Fund assets at the end of the reporting period	101,237,537.16

- Reimbursements (in the sense of commissions) paid by third parties are forwarded to the Fund after deduction of appropriate costs. Erste Bank der oesterreichischen Sparkassen AG receives 25% of the calculated commissions to cover administrative costs.
- 2) Realised profits and losses are not calculated precisely for the specific periods, which means that they, as is the case for the changes in the unrealised profit or loss, are not necessarily congruent with the changes in the value of the fund in the accounting year.
- 3) Total profit or loss from price changes without income adjustment (realised profit or loss from price changes, without income adjustment, plus changes in the unrealised profit or loss): EUR -13,511,322.62.
- 4) Thereof profits from transactions with derivative financial instruments: EUR 429,150.34.
- 5) Thereof losses from transactions with derivative financial instruments: EUR -1,577,926.71.
- 6) The result for the accounting year includes explicitly reported transaction costs in the amount of EUR 13,322.62.
- 7) Thereof changes in unrealised gains EUR -3,510,614.39 and unrealised losses EUR -314,975.20.
- 8) The earnings reported under this item can be attributed to lending fees from securities lending transactions conducted with Erste Group Bank AG in the amount of EUR 0.00, to earnings from real estate funds in the amount of EUR 0.00, and to other earnings in the amount of EUR 1,219.87.

### Statement of Assets and Liabilities as of 31 December 2022

(including changes in securities assets from 1 January 2022 to 31 December 2022)

Security designation	ISIN number	Purch./ S additions d Units/nom	isposals	Holding in 1,000, roun	Price ded)	Value in EUR	% share of fund assets
Investment certificates							
Investment certificates denominated in	EUR						
Issue country Germany							
DEKA MSCI J.CL.CH.ESG	DE000ETFL318	40,376	0 T	40,376 Fotal issue cou	7.580 ntry Germany	306,050.08 306,050.08	0.30 0.30
Issue country France							
EDR-EO SUST.EQ. K EO	FR0010850198	2,140	370	1,770 Total issue co	244.090 puntry France	432,039.30 432,039.30	0.43 0.43
Issue country Ireland							
METZLER II-M.EU.DIV.SU. B UBS I.ETF-MSCIUK.I.S.R.AD X(IE)-MSCI USA ESG 1C	IE00BYY02962 IE00BMP3HN93 IE00BFMNPS42	2,800 14,521 27,391	0 3,298 4,360	2,800 11,223 23,031 Total issue co	110.120 17.008 37.010 puntry Ireland	308,336.00 190,880.78 852,377.31 1,351,594.09	0.30 0.19 0.84 1.34
Issue country Luxembourg							
A-A.I.US C. IHEEOA BNPPE-M.USA SRISS5C.UEEOD DPAM L-BD.GO.SUS.HE.FIC DPAM L-BDS.EM SUST.FCEO NORDEA 1-EM.STARS EQ.BIEO SISF-SUS.EO CR. CEOA	LU1806494412 LU1659681669 LU0336683767 LU0907928062 LU0602539271 LU2080995587	18,805 65,000 3,187 83,443 3,195 114,000	100 11,976 29 6,443 682 3,918 Tota	18,705 53,024 3,158 77,000 2,513 110,082 Il issue country	953.320 16.158 1,399.840 133.580 128.096 92.876 Luxembourg	17,831,850.60 856,777.70 4,420,694.72 10,285,660.00 321,905.25 10,224,019.86 43,940,908.13	17.61 0.85 4.37 10.16 0.32 10.10 43.40
Issue country Austria							
1.RES.BD G.H.Y. R01EOT APOLLO NACHH.HIGH YIELD BOND A2ST CORE EQUIT. EUR R01 T ERSTE BD EO MUENDELR.T ERSTE RESP.BD EM COR.T ERSTE RESP.RES.(T)(EUR) ERSTE RESP.ST.EURR01TEO ERSTE RESP.ST.JP R01TEO ERSTE RESP.ST.JP R01TEO ERSTE RESPON.BD EO CORP.T T 1750 T T 1751 T 1851 T	AT0000A2DY00 AT0000A2SQ86 AT0000A2GK86 AT0000A12995 AT0000A13EG7 AT0000A03969 AT0000646799 AT0000646799 AT0000697073 AT0000A0PHJ4 AT0000A04FZ3 AT0000A0DEH1 AT0000A0K2C4	84,587 948 6,258 350,436 54,284 62,000 2,038 3,011 138,000 25,356 24,024 42,558	2,754 26 3,078 3,736 29,084 47,000 43 200 1,476 36,956 31,224 1,111	81,833 922 5,930 346,700 25,200 15,000 1,995 2,811 136,524 10,100 9,500 41,447	94.010 8,402.520 126.480 12.780 101.060 112.790 375.280 105.690 111.750 102.940 108.980 104.070	7,693,120.33 7,747,123.44 750,026.40 4,430,826.00 2,546,712.00 1,691,850.00 748,683.60 297,094.59 15,256,557.00 1,039,694.00 1,035,310.00 4,313,389.29	7.60 7.65 0.74 4.38 2.52 1.67 0.74 0.29 15.07 1.03 1.02 4.26
T 1851 T T 1852 T XT EUROPA EURO T	AT0000A0K2C4 AT0000A0K2G5 AT0000697065	44,625 169	1,624 187	41,447 43,001 206 Total issue co ficates denomi	100.450 2,099.670 puntry Austria	4,313,389.29 4,319,450.45 432,532.02 52,302,369.12 98,332,960.72	4.26 4.27 0.43 51.66 97.13

### YOU INVEST GREEN solid

Investment certificates denominated in USD         Ssue country Luxembourg         SW.(LU)-EQU.FD.SUS.EM. DT       LU0338548117       2,922       602       2,320       149,000       324,080.06       0.32         Issue country Luxembourg       324,080.06       0.32         Issue country Austria         ERSTE RES.ST.AMER.A(USD)       AT0000858584       2,488       446       2,042       442,730       847,564.49       0.84         A 10000697081       199       172       290       3,137.200       852,939.58       0.84         Total investment certificates denominated in USD translated at a rate of 1.06665       2,024,584.13       2.000         Total investment certificates denominated in USD translated at a rate of 1.06665       2,024,584.13       2.001         Total investment certificates denominated in USD translated at a rate of 1.06665       2,024,584.13       2.001         Servard exchange agreements         Unrealised         Forward exchange agreements denominated in EUR         FXF SPEST EUR/JPY 19.01.2023       FXF TAX_3462419       300,775       -9,128.37       -0.01         FXF SPEST EUR/JUSD 19.01.2023       FXF_TAX_3462768       106,054 </th <th>Security designation</th> <th>ISIN number</th> <th>Purch./ Sa additions dis Units/nomin</th> <th>posals</th> <th>Holding 1,000, round</th> <th>Price led)</th> <th>Value in EUR</th> <th>% share of fund assets</th>	Security designation	ISIN number	Purch./ Sa additions dis Units/nomin	posals	Holding 1,000, round	Price led)	Value in EUR	% share of fund assets
SW.(LU)-EQU.FD.SUS.EM. DT       LU0338548117       2,922       602       2,320       149.000       324,080.06       0.32         Issue country Austria         ERSTE RES.ST.AMER.A(USD)       AT0000858584       2,488       446       2,042       442,730       847,564.49       0.84         Att USA USD A       AT0000697081       199       172       290       3,137.200       852,939.58       0.84         Total insue country Austria         Total investment certificates denominated in USD translated at a rate of 1.06665       2,024,584.13       2.00         Total investment certificates denominated in USD translated at a rate of 1.06665       2,024,584.13       2.00         Forward exchange agreements         Unrealised         Forward exchange agreements denominated in EUR         Issue country Austria         FXF_TAX_3462419       300,775       9,128.37       -0.01         FXF_SPEST EUR/USD 19.01.2023       FXF_TAX_3462499       2,316,720       162,743.87       0.16         FXF SPEST EUR/USD 19.01.2023       FXF_TAX_3462768       106,054       3,042.28       0.00         FXF SPEST EUR/USD 19.01.2023       FXF_TAX_3462784       1	Investment certificates denominated	in USD						
Total issue country Luxembourg         324,080.06         0.32           Issue country Austria         ERSTE RES.ST.AMER.A(USD)         AT0000858584         2,488         446         2,042         442.730         847,564.49         0.84           XT USA USD A         AT0000697081         199         172         290         3,137.200         852,939.58         0.84           Total investment certificates denominated in USD translated at a rate of 1.06665         2,024,584.13         2.00           Total investment certificates denominated in USD translated at a rate of 1.06665         2,024,584.13         2.00           Forward exchange agreements         Unrealised         result in EUR           Forward exchange agreements denominated in EUR         100,357,544.85         99.13           FXF SPEST EUR/JPY 19.01.2023         FXF_TAX_3462419         300,775         -9,128.37         -0.01           FXF SPEST EUR/USD 19.01.2023         FXF_TAX_3462419         300,775         -9,128.37         -0.01           FXF SPEST EUR/USD 19.01.2023         FXF_TAX_3462419         300,775         -9,128.37         -0.01           FXF SPEST EUR/USD 19.01.2023         FXF_TAX_3462768         106,054         3,042.28         0.00           FXF SPEST EUR/USD 19.01.2023         FXF_TAX_346279         375,504         923.58 <td< th=""><th>Issue country Luxembourg</th><th></th><th></th><th></th><th></th><th></th><th></th><th></th></td<>	Issue country Luxembourg							
Issue country Austria         ERSTE RES.ST.AMER.A(USD)       AT0000858584       2,488       446       2,042       442.730       847,564.49       0.84         XT USA USD A       AT0000697081       199       172       290       3,137.200       852.939.58       0.84         Total investment certificates denominated in USD translated at a rate of 1.06665       2,024,584.13       2.00         Total investment certificates denominated in USD translated at a rate of 1.06665       2,024,584.13       2.00         Total investment certificates denominated in USD translated at a rate of 1.06665       2,024,584.13       2.00         Total investment certificates       99.13         Forward exchange agreements         Burg Usp 19.01.2023       FXF_TAX_3462419       300,775       9,128.37       -0.01         FXF SPEST EUR/USD 19.01.2023       FXF_TAX_3462399       2,316,720       162,743.87       0.16         FXF SPEST EUR/USD 19.01.2023       FXF_TAX_3462399       2,316,720       162,743.87       0.16         FXF SPEST EUR/USD 19.01.2023       FXF_TAX_3462362       106,054       3,042.28       0.00         FXF SPEST EUR/USD 19.01.2023       FXF_TAX_3462379       375,504       923.58       0.00	SW.(LU)-EQU.FD.SUS.EM. DT	LU0338548117	2,922		,			
ERSTE RES.ST.AMER.A(USD)       AT0000858584       2,488       446       2,042       442.730       847,564.49       0.84         XT USA USD A       AT0000697081       199       172       290       3,137.200       852,939.58       0.84         Total issue country Austria         Total investment certificates denominated in USD translated at a rate of 1.06665       2,024,584.13       2.00         Total investment certificates       99.13         Marce agreements         Forward exchange agreements       Marce agreements       Unrealised         Forward exchange agreements denominated in EUR         Sume country Austria         FXF SPEST EUR/JPY 19.01.2023       FXF_TAX_3462419       300,775       -9,128.37       -0.01         FXF SPEST EUR/USD 19.01.2023       FXF_TAX_3462419       300,775       -9,128.37       -0.01         FXF SPEST EUR/USD 19.01.2023       FXF_TAX_3462468       106,054       3,042.28       0.00         FXF SPEST EUR/USD 19.01.2023       FXF_TAX_3462768       106,054       3,042.28       0.00         FXF SPEST EUR/USD 19.01.2023       FXF_TAX_3462844       192,841       5,546.66       0.01         FXF SPEST EUR/USD 19.01.2023       FXF_TAX_3462879 <t< td=""><td>lesue country Austria</td><td></td><td></td><td>Total</td><td></td><td>-</td><td>324,000.00</td><td>0.52</td></t<>	lesue country Austria			Total		-	324,000.00	0.52
XT USA USD A       AT0000697081       199       172       290       3,137.200       852,939.58       0.84         Total insue country Austria         Total investment certificates denominated in USD translated at a rate of 1.06665       2,024,584.13       2.00         Total investment certificates denominated in USD translated at a rate of 1.06665       2,024,584.13       2.00         Total investment certificates       Unrealised       2.00       2.024,584.13       2.00         Forward exchange agreements       Unrealised       result in EUR       Poweration       Poweration <td></td> <td></td> <td></td> <td></td> <td></td> <td></td> <td></td> <td></td>								
Total issue country Austria         1,700,504.07         1.68           Total investment certificates denominated in USD translated at a rate of 1.06665         2,024,584.13         2.00           Total investment certificates         100,357,544.85         99.13           Forward exchange agreements           Unrealised result in EUR           Forward exchange agreements denominated in EUR           Issue country Austria           FXF SPEST EUR/JPY 19.01.2023         FXF_TAX_3462419         300,775         -9,128.37         -0.01           FXF SPEST EUR/USD 19.01.2023         FXF_TAX_3462399         2,316,720         162,743.87         0.16           FXF SPEST EUR/USD 19.01.2023         FXF_TAX_3462768         106,054         3,042.28         0.00           FXF SPEST EUR/USD 19.01.2023         FXF_TAX_3462844         192,841         5,546.66         0.01           FXF SPEST EUR/USD 19.01.2023         FXF_TAX_346279         375,504         923.58         0.00           FXF SPEST EUR/USD 19.01.2023         FXF_TAX_3463279         375,504         923.58         0.00           FXF SPEST EUR/USD 19.01.2023         FXF_TAX_3463279         375,504         923.58         0.00           FXF SPEST EUR/USD 19.01.2023         FXF_TAX_3463279         375,504	ERSTE RES.ST.AMER.A(USD)	AT0000858584	2,488	446	2,042	442.730	847,564.49	0.84
Total investment certificates denominated in USD translated at a rate of 1.06665         Interview	XT USA USD A	AT0000697081	199	172	290	3,137.200	852,939.58	0.84
Total investment certificates         Diversitie control         Outer           Forward exchange agreements         Unrealised         result in EUR           Forward exchange agreements denominated in EUR         Interval         Interval           FXF SPEST EUR/JPY 19.01.2023         FXF_TAX_3462419         300,775         -9,128.37         -0.01           FXF SPEST EUR/USD 19.01.2023         FXF_TAX_3462399         2,316,720         162,743.87         0.16           FXF SPEST EUR/USD 19.01.2023         FXF_TAX_3462768         106,054         3,042.28         0.00           FXF SPEST EUR/USD 19.01.2023         FXF_TAX_3462768         106,054         3,042.28         0.00           FXF SPEST EUR/USD 19.01.2023         FXF_TAX_346279         375,504         923.58         0.00           FXF SPEST EUR/USD 19.01.2023         FXF_TAX_3463279         375,504         923.58         0.00           FXF SPEST EUR/USD 19.01.2023         FXF_TAX_3463279         375,504         923.58         0.00           Total issue country Austria         163,128.02         0.16         1063,128.02         0.16					Total issue co	untry Austria	1,700,504.07	1.68
Forward exchange agreements         Unrealised result in EUR           Forward exchange agreements denominated in EUR         Issue country Austria           FXF SPEST EUR/JPY 19.01.2023         FXF_TAX_3462419         300,775         -9,128.37         -0.01           FXF SPEST EUR/USD 19.01.2023         FXF_TAX_3462399         2,316,720         162,743.87         0.16           FXF SPEST EUR/USD 19.01.2023         FXF_TAX_3462768         106,054         3,042.28         0.00           FXF SPEST EUR/USD 19.01.2023         FXF_TAX_3462844         192,841         5,546.66         0.01           FXF SPEST EUR/USD 19.01.2023         FXF_TAX_3462844         192,841         5,546.66         0.01           FXF SPEST EUR/USD 19.01.2023         FXF_TAX_3462879         375,504         923.58         0.00           Total forward exchange agreements denominated in EUR         163,128.02         0.16         163,128.02         0.16	Total inve	estment certificates d	lenominated in	USD trans	lated at a rate	of 1.06665	2,024,584.13	2.00
Forward exchange agreements denominated in EUR         result in EUR           Issue country Austria         FXF_SPEST EUR/JPY 19.01.2023         FXF_TAX_3462419         300,775         -9,128.37         -0.01           FXF SPEST EUR/USD 19.01.2023         FXF_TAX_3462399         2,316,720         162,743.87         0.16           FXF SPEST EUR/USD 19.01.2023         FXF_TAX_3462768         106,054         3,042.28         0.00           FXF SPEST EUR/USD 19.01.2023         FXF_TAX_3462884         192,841         5,546.66         0.01           FXF SPEST EUR/USD 19.01.2023         FXF_TAX_3463279         375,504         923.58         0.00           FXF SPEST EUR/USD 19.01.2023         FXF_TAX_3463279         375,504         923.58         0.00           FXF SPEST EUR/USD 19.01.2023         FXF_TAX_3463279         375,504         923.58         0.00           Total issue country Austria         163,128.02         0.16         0.16         0.16         0.16				То	tal investmen	t certificates	100,357,544.85	99.13
FXF         SPEST         EUR/JPY         19.01.2023         FXF_TAX_3462419         300,775         -9,128.37         -0.01           FXF         SPEST         EUR/USD         19.01.2023         FXF_TAX_3462399         2,316,720         162,743.87         0.16           FXF         SPEST         EUR/USD         19.01.2023         FXF_TAX_3462768         106,054         3,042.28         0.00           FXF         SPEST         EUR/USD         19.01.2023         FXF_TAX_3462844         192,841         5,546.66         0.01           FXF         SPEST         EUR/USD         19.01.2023         FXF_TAX_3463279         375,504         923.58         0.00           FXF         SPEST         EUR/USD         19.01.2023         FXF_TAX_3463279         375,504         923.58         0.00           Total         Issue country Austria         163,128.02         0.16         163,128.02         0.16		ninated in FUR						
FXF SPEST EUR/USD 19.01.2023       FXF_TAX_3462399       2,316,720       162,743.87       0.16         FXF SPEST EUR/USD 19.01.2023       FXF_TAX_3462768       106,054       3,042.28       0.00         FXF SPEST EUR/USD 19.01.2023       FXF_TAX_3462884       192,841       5,546.66       0.01         FXF SPEST EUR/USD 19.01.2023       FXF_TAX_3463279       375,504       923.58       0.00         Total issue country Austria       163,128.02       0.16         Total forward exchange agreements denominated in EUR								
FXF SPEST EUR/USD 19.01.2023       FXF_TAX_3462399       2,316,720       162,743.87       0.16         FXF SPEST EUR/USD 19.01.2023       FXF_TAX_3462768       106,054       3,042.28       0.00         FXF SPEST EUR/USD 19.01.2023       FXF_TAX_3462884       192,841       5,546.66       0.01         FXF SPEST EUR/USD 19.01.2023       FXF_TAX_3463279       375,504       923.58       0.00         Total issue country Austria       163,128.02       0.16         Total forward exchange agreements denominated in EUR	FXF SPEST EUR/JPY 19.01.2023	FXF TAX 346241	9		300.775		-9 128 37	-0.01
FXF SPEST EUR/USD 19.01.2023       FXF_TAX_3462768       106,054       3,042.28       0.00         FXF SPEST EUR/USD 19.01.2023       FXF_TAX_3462884       192,841       5,546.66       0.01         FXF SPEST EUR/USD 19.01.2023       FXF_TAX_3463279       375,504       923.58       0.00         Total issue country Austria       163,128.02       0.16         Total forward exchange agreements denominated in EUR	,							
FXF SPEST EUR/USD 19.01.2023       FXF_TAX_3462884       192,841       5,546.66       0.01         FXF SPEST EUR/USD 19.01.2023       FXF_TAX_3463279       375,504       923.58       0.00         Total issue country Austria       163,128.02       0.16         Total forward exchange agreements denominated in EUR       163,128.02       0.16	,							
FXF SPEST EUR/USD 19.01.2023         FXF_TAX_3463279         375,504         923.58         0.00           Total issue country Austria         163,128.02         0.16           Total forward exchange agreements denominated in EUR         163,128.02         0.16					,			
Total issue country Austria163,128.020.16Total forward exchange agreements denominated in EUR163,128.020.16	,				,		,	
Total forward exchange agreements denominated in EUR       163,128.02       0.16	-				Total issue co	untry Austria	163,128.02	0.16
		Total	forward exchai					0.16
				Total forw	ard exchange	agreements	163,128.02	0.16

#### Breakdown of fund assets

Transferable securities	100,357,544.85	99.13
Forward exchange agreements	163,128.02	0.16
Bank balances	718,601.08	0.71
Dividend entitlements	0.01	0.00
Interest entitlements	126.14	0.00
Other deferred items	-1,862.94	- 0.00
Fund assets	101,237,537.16	100.00

#### Investor note:

#### The values of assets in illiquid markets may deviate from their actual selling prices.

Dividend-bearing units outstanding	AT0000A11FD5	units	260,805.417
Value of dividend-bearing unit	AT0000A11FD5	EUR	92.60
Non-dividend-bearing units outstanding	AT0000A11FF0	units	252,378.093
Value of non-dividend-bearing unit	AT0000A11FF0	EUR	103.30
KEST-exempt non-dividend-bearing units outstanding Value of KEST-exempt non-dividend-bearing unit	AT0000A11FG8	units	483,410.026
	AT0000A11FG8	EUR	105.52

The Fund is not permitted to engage in repurchase agreements pursuant to Regulation (EU) No. 2015/2365 (Regulation on Transparency of Securities Financing Transactions and of Reuse). For this reason, repurchase agreements were not employed.

No total return swaps pursuant to Regulation (EU) 2015/2365 (Regulation on Transparency of Securities Financing Transactions and of Reuse) were concluded for the Fund during the reporting period.

The Fund is permitted to engage in securities lending agreements pursuant to Regulation (EU) No. 2015/2365 (Regulation on Transparency of Securities Financing Transactions and of Reuse) according to the fund rules. No securities lending transactions took place during the reporting period.

Explanation on disclosure pursuant to Delegated Regulation (EU) No. 2016/2251 supplementing Regulation (EU) No. 648/2012 of the European Parliament and of the Council on OTC derivatives, central counterparties, and trade repositories with regard to regulatory technical standards for risk-mitigation techniques for OTC derivative contracts not cleared by a central counterparty:

All OTC derivatives are traded through Erste Group Bank AG.

In the event of negative derivatives exposure, collateral in the form of cash or bonds is pledged to Erste Group Bank AG in accordance with the contractually agreed threshold.

In the event of positive derivatives exposure, EUR-denominated government bonds from the Republic of Austria and/or the Federal Republic of Germany are pledged by Erste Group Bank AG to the Fund in accordance with the contractually agreed threshold. A one-time discount of 4% is agreed with the counterparty for this collateral. Collateral that would require a higher discount pursuant to Annex II to Delegated Regulation (EU) No. 2016/2251 is not accepted.

#### Purchases and sales of transferable securities in the reporting period not listed in the statement of assets and liabilities

Security designation	ISIN number	Purch./ additions Units/nominal (nom. in 1,00	Sales/ disposals 0, rounded)
Investment certificates			
Investment certificates denominated in EUR			
Issue country Germany			
LBBW ROHSTOFFE 1 I	DE000A0MU8J9	15,600	15,600
Issue country France			
AMU.EO LI.SH.TE.SRI C	FR0007435920	9	9
Issue country Ireland			
AXA-USENINEQ IEOA	IE00BZ01QT89	21.371	70,892
GS ETF-GS A.CHI.G.BD DLDI	IE00BJSBCS90	0	67,206
INVESCOMI BB CMTY EXAGR A	IE00BYXYX521	51,600	51,600
ISHSII-M.EU.Q.DIV.ESG EOD	IE00BYYHSM20	34,039	34,039
ISHSV-S+P500H.CA.SECT.DLA	IE00B43HR379	24,657	46,557
LYX ALLSP.FC IEO	IE00BZ00NG13	0	8,900
LYX CRED F SSIEOA	IE00BL71KB37	12,000	12,000
LYXOR EPSILON GL.TR.I EO	IE00B643RZ01	1,000	4,899

### YOU INVEST GREEN solid

Security designation	ICIN	Durch /	Salaa /
Security designation	ISIN number	Purch./ additions	Sales/
	number	units/nominal (nom. i	disposals
		Units/ noniniar (noni. 1	ii 1,000, lounded)
LYXOR/SANDLER US EQ.EBEO	IE00BD8GKX38	0	1,563
LYXOR/SANDLER US EQU.I EO	IE00BD8GKT91	0	7,774
LYXOR/TIEDEM.ARB.STR.I EO	IE00B8BS6228	10,900	10,900
MAN VI-MAN G.IN.E.A.INHEO	IE00BDRKT177	200	9,400
PASSIM STR.ERS.RISK P.SEO	IE00BD39H708	0	34,100
SPDR S+P US CO.S.S.S.UETF	IEOOBWBXM385	14.061	14,061
SPDR S+P US FIN.SE.S.UETF	IE00BWBXM500	5,819	5,819
UBS(IRL)-EQ.OP. EOQPFACC	IE00B841P542	0	8,000
Issue country Luxembourg			
AB S.I-S.ABS.ALPH.P.IAEOH	LU0736560011	8,400	52,200
AGIF-A.EO INF-LKD BD WTEO	LU0988443767	0	2,149
BNPPE-MSCI JAP.EX CW PCE	LU1291102108	270	529
BRSF-EM.COMP.A.R.I2 HDEOA	LU1861219290	0	8,200
CAN.SUMO.MA.EO INC	LU1434529217	6,100	6,100
CAND.AB.RTN-EQ.MKT N.IEOC	LU1962513328	900	900
CANDR.BDS-EM.MKTS VC.EO H	LU0616945100	0	1,405
CANDR.M.MKTEURO AAA V C	LU0354092115	3,201	11,101
CANDRIAM SUBD EO ICEO	LU1313769793	2,800	2,800
CARM.PTF-L.S.EUR.EQ. FEOA	LU0992627298	0	10,200
DWS IEO HY CORP. IC	LU1054331407	1,465	47,965
G.SJAP.EQ.P.PT.IACC.EO	LU1837047379	9,010	19,100
JPM INV-GL.MAC.OPP.C AEO	LU0095623541	9,010	2,800
JPMUS TECHNOLOGY CACCEO	LU1303370156	169	609
JPM-EU.ST.VA.JPMESV IAEO	LU0248049412	1,700	1,700
LUMYNA-BOFA MLCX CA.B5 EO	LU1057468578	9,300	9,300
NN(L)-US CREDIT ICEOHI	LU0803997666	3,300	146
NORDEA1-ALP.15 MA F.BIEO	LU0607983383	934	16,155
PICTET-EUROL.IND.NA.ISEO	LU0255980830	547	3,331
PICTET-USA INDEX I EOA	LU0474966081	1,502	4,502
SISF EMERG.ASIA IZ ACC EO	LU1751207348	310	5,885
SISF EURO CORP.BD C ACC	LU0113258742	5,984	238,296
SPARIGLO.ETH.HI.YI.YIEO	LU1735614072	40,000	40,000
SSGA LUX-UK INDEX EQ.IEOA	LU1159238978	5,402	31,935
TRP-ASEXJAEQ IEO	LU1382643945	650	12,681
UBSLFS-MSCI EM S.R. ADL	LU1048313891	15,624	15,624
	2010+0010001	10,024	13,024
Issue country Austria			
APOLLO NACHHALTIG HIGH YIELD BD T	AT0000496179	199,097	199,097
ERS.BD EM GOV.LOC.R01TE0	ATOOOOAOAUF7	439	21,223
ERST.BD CHINA EO RO1	AT0000A27ZR9	0	29,606
ERSTE BD EM CORP.R01TEO	AT0000A05HR3	0	36,853
FRATE RR EN ANYE RATTER	17000000107		

AT0000809165

AT0000805684

7,345

727

35,339

51,643

ERSTE BD EM GOVE.R01TEO

ERSTE BD EU.HI.YI.R01TEO

### Accounting Year 2022

Security designation	ISIN	Purch./	Sales/
	number	additions	disposals
		Units/nominal (nom. in	n 1,000, rounded)
ERSTE BD EURO CORP.R01TEO	AT0000724224	1,030	82,875
ERSTE BD INLI.R01TEO	AT0000619895	0	31,062
ERSTE BD USA COR.D01TEO	AT0000A1Y364	314	17,679
ERSTE BD USA HY RO1TEO	AT0000637491	15,646	32,818
ERSTE MORTGAGE R01TEO	AT0000700786	378	45,044
ERSTE RESERVE EO RO1TEO	AT0000724307	2,500	9,700
ERSTE STOCK GL R01TEO	AT0000812870	1,908	10,775
T 1900 EURR01TEO	ATOOOOA1BTH1	595	70,354
XT BOND EUR PASSIV T	AT0000A0K282	25,944	25,944
Investment certificates denominated in	USD		
Issue country Ireland			
ISHSIV-E.MSCI USA QUAL.F.	IE00BD1F4L37	27,000	47,541
ISHVIIMUSSCE DLA	IE00B3VWM098	9	960
VERITAS FDS-ASIAN CACCDL	IE00BD065N65	125	650
Issue country Luxembourg			
ASHMORE-E.M.L.C.BD IACCDL	LU0880945901	1,300	37,800
BNPP US GROWTH I CAP	LU0823435044	666	666
F.TEM.INV-LAT.AM. I ACC.	LU0229944334	11,789	11,789
G.SACHS-US CO.E.RA.IACCDL	LU1280280568	25,288	78,249
JPM-US VALUE FD I ACC USD	LU0248060658	1,522	1,522
Unlisted securities			
Index certificates denominated in EUR			
Issue country Jersey			
WITR MET.SEC.DZ09/UN.XAU	DE000A1DCTL3	0	22,300
Vienna, 28 February 2023			

### Erste Asset Management GmbH Electronically signed

Inspection information:	The electronic signatures of this document can be inspected at the website of Rundfunk und Telekom Regulierungs-GmbH (https://www.signatur.rtr.at/de/vd/Pruefung.html).
Note:	This document was signed with two qualified electronic signatures. A qualified electronic signature has the same legal effect as a hand-written signature (Article 25 of Regulation [EU] No 910/2014 [eIDAS Regulation]).

### **Remuneration Policy**

## Remuneration paid to employees of Erste Asset Management GmbH in EUR (2021 financial year of Erste Asset Management GmbH)

No investment success bonuses are paid, and no other amounts are paid directly from the investment funds.

Number of employees as of 31.12.2021	262
Number of risk bearers in 2021	133
Fixed remuneration	18,971,588
Variable remuneration (bonuses)	5,819,336
Total employee remuneration	24,790,924
Thereof remuneration for managing directors	1,259,918
Thereof remuneration for managerial risk bearers	3,907,911
Thereof remuneration for risk bearers with control functions*	1,481,773
Thereof remuneration for other risk bearers	7,868,465
Thereof remuneration for employees in the same income bracket as managers	and
risk bearers due to the amount of their total remuneration	0
Total remuneration for risk bearers	14,518,067

\* Managers with control functions are reported in this group

#### Principles governing performance-based remuneration components

The Management Company has adopted remuneration principles to prevent possible conflicts of interest and to ensure compliance with the standard rules of conduct when awarding remuneration to relevant persons.

Fixed salary components make up a large enough share of the total remuneration of all employees of the Management Company that a variable remuneration policy can be applied on an individualised basis.

The total remuneration (fixed and variable components) is governed by the principle of balance and is linked to sustainability so that the acceptance of excessive risks is not rewarded. Therefore, the variable remuneration forms no more than a balanced portion of the total remuneration awarded to an employee.

The performance-based remuneration components serve the short-term and long-term interests of the Management Company and contribute to preventing risky behaviour. The performance-based remuneration components take into account individual performance as well as the profitability of the Management Company.

The size of the bonus pool is calculated based on the bonus potential that can be applied to the different employee categories. Bonus potential is a percentage of the fixed annual gross remuneration. The bonus potential can be no more than 100% of the fixed annual gross remuneration. The bonus pool is adjusted depending on the success of the Management Company. The personal bonus is linked to individual performance. The total of personal bonuses is limited by the size of the bonus pool after deduction of penalties.

The performance-based payments are capped at 100% of the annual gross remuneration for all employees, including the material risk bearers (according to the definition in the remuneration policy) and managing directors of the Management Company.

The remuneration system is made up of three components:

1) Fixed remuneration

- 2) Variable remuneration
- 3) Fringe benefits

The bonus potential is based on the fixed annual gross remuneration. The target agreements concluded with the employees contain qualitative and/or quantitative objectives. The payment of performance-based remuneration components is subject to a minimum profitability level for the Management Company and to performance targets.

Sixty per cent of the performance-based remuneration components are paid immediately; for employees who are involved directly in fund and portfolio management, 50% of this is paid immediately in cash and 50% is paid one year later in the form of non-cash instruments. The remaining 40% of the performance-based remuneration components are retained and paid out over a period of three years, with 50% of this also being paid in cash and 50% in the form of non-cash instruments for employees who are involved directly in fund and portfolio management. The non-cash instruments can consist of units in an investment fund that is administered by the Management Company, equivalent holdings or instruments linked to units, or equivalent non-cash instruments. Based on the principle of proportionality, the Management Company has set a materiality threshold below which there is no incentive to enter into inappropriate risks, for which reason there is no need to make delayed payment or payment in the form of a non-cash instrument. Other non-cash benefits are fringe benefits that are not associated with performance but with a specific position (e.g. company car) or that apply for all employees (e.g. holiday).

The Supervisory Board of the Management Company has set up a Remuneration Committee to ensure that the remuneration policy and its application are independently assessed. This committee consists of the following persons: Rudolf Sagmeister, Harald Gasser (remuneration expert), and Heinrich Hubert Reiner.

The complete remuneration policy of the Management Company can be viewed at http://www.erste-am.at/de/private\_ anleger/wer-sind-wir/investmentprozess.

The last audit of compliance with the requirements of the remuneration policy by the Supervisory Board in March 2022 revealed no deviations. There were also no material findings during the last audit by the Internal Auditing department.

No material changes were made to the remuneration policy during the past accounting year.

### **Audit Report\***

#### Statement on the annual report

#### **Audit opinion**

We have audited the annual report prepared by Erste Asset Management GmbH, Vienna, for the fund under its management

YOU INVEST GREEN solid Jointly owned fund pursuant to the InvFG

consisting of the statement of assets and liabilities as of 31 December 2022, the income statement for the accounting year ending on this date, and the other information specified in Annex I Schedule B of the Austrian Investment Fund Act 2011 (InvFG 2011).

Based on the findings of our audit, we believe that the annual report satisfies the legal requirements and provides a true and fair view of the assets and financial position as of 31 December 2022 and of the earnings position of the fund for the accounting year ending on this date in accordance with Austrian commercial law and the provisions of the InvFG 2011.

#### Basis for the audit opinion

We conducted our audit in accordance with § 49 (5) InvFG 2011 and in accordance with the Austrian principles of good auditing. These principles require the application of the International Standards on Auditing (ISA). Our responsibilities under these regulations and standards are described in the section "Responsibilities of the auditor in auditing the annual report" of our audit report. We are independent from the company as specified by the Austrian commercial and industry regulations and fulfilled our other professional obligations in accordance with these requirements. We feel that the audit evidence that we obtained up to the date of the audit certificate is sufficient and suitable to serve as a basis for our audit opinion as of that date.

#### **Other information**

The legal representatives are responsible for the other information. The other information includes all information in the annual report except for the statement of assets and liabilities, the income statement, the other information specified in Annex I Schedule B of the InvFG 2011, and the audit report.

Our audit opinion does not cover this other information, and we provide no assurance whatsoever for this other information.

In the context of our review of the annual report, we are responsible for reading this other information and assessing whether the other information contains material inconsistencies with the annual report or with the information gathered by us during our audit, or appears to contain other manners of material misstatements.

Should we come to the conclusion on the basis of the work completed with the other information received before the date of the audit report that this other information contains a material misstatement, we are required to report about this fact. We have nothing to report in this regard.

#### Management and supervisory board responsibilities relating to the annual report

The legal representatives are responsible for preparing the annual report and for ensuring that this report provides a true and fair view of the assets and financial and earnings position of the fund in accordance with Austrian commercial law and the provisions of the InvFG 2011. The legal representatives are also responsible for implementing the internal controls that they deem necessary to facilitate the preparation of an annual report that is free from material misstatements due to error or fraud.

The supervisory board is responsible for monitoring the accounting process of the company as it applies to the fund under its management.

#### Responsibilities of the auditor in auditing the annual report

Our goals are to ascertain with sufficient certainty whether the annual report contains material misstatements due to error or fraud and to issue an audit certificate that includes our audit opinion. Sufficient certainty is a high degree of certainty but no guarantee that an audit conducted in accordance with the Austrian standards on good auditing, which require the application of the ISA, will always discover material misstatements that may be present. Misstatements can result from fraud or errors and are considered to be material when it can be reasonably expected that individual misstatements or a combination of misstatements can influence economic decisions made by readers on the basis of this annual report.

As part of an audit conducted in accordance with the Austrian standards on good auditing, which require the application of the ISA, we exercise professional judgement and maintain professional scepticism during the entire audit process.

In addition:

- We identify and assess the risks of material misstatements in the annual report due to error or fraud, plan audit steps in response to these risks, perform the planned audit steps, and collect audit evidence that is sufficient and suitable to form a basis for our audit opinion. The risk that a material misstatement resulting from fraud will remain undiscovered is greater than for misstatements resulting from error because fraudulent activity can include collusion, the falsification of documents, intentional incomplete or misleading representations, and the circumvention of internal controls.
- We familiarise ourselves with the internal control systems that are relevant for the audit to plan audit steps that are appropriate under the specific circumstances, but not so as to state an opinion on the effectiveness of the company's internal control system.

#### YOU INVEST GREEN solid

- We assess the appropriateness of the accounting methods applied by the legal representatives and the reasonableness of the estimates made by the legal representatives in the accounts and of the associated information.
- We assess the overall presentation, the structure, and the content of the annual report including the figures as well
  as whether the annual report depicts the underlying transactions and events in a manner that provides a true and
  fair view.
- We discuss the planned scope and scheduling of the audit and any material audit findings, including material defects that we discover in the internal control system during our audit, with the supervisory board, among other issues.

Vienna, 15 March 2023

**Ernst & Young** Wirtschaftsprüfungsgesellschaft m.b.H.

Mag. Andrea Stippl m.p. (Certified Public Accountant) ppa MMag. Roland Unterweger m.p. (Certified Public Accountant)

\* In the case of the publication or dissemination of the annual report in a form that deviates from the confirmed (unabridged German) version (e.g. an abridged version or translation), reference may not be made to the audit report or our audit without our approval.

### **Annex Sustainability-Related Information**

Periodic disclosure for the financial products referred to in Article 8, paragraphs 1, 2 and 2a, of Regulation (EU) 2019/2088 and Article 6, first paragraph, of Regulation (EU) 2020/852

#### Product name: YOU INVEST GREEN solid

Legal entity identifier: 529900XZMNYM4CVZSZ13

### Sustainable

- investment means an investment in an economic activity that contributes to an environmental or social objective, provided that the investment does not significantly harm any environmental or social objective and that the investee companies follow good governance practices.
- The **EU Taxonomu** is a classification sustem laid down in Regulation (EU) 2020/852, establishing a list of environmentally sustainable economic activities. That Regulation does not lay down a list of socially sustainable economic activities. Sustainable investments with an environmental objective might be aligned with the

Taxonomy or not.



Environmental and/or social characteristics



### To what extent were the environmental and/or social characteristics promoted by this financial product met?

Conformity with the environmental and social characteristics promoted by the Fund was ensured by the continuous application of the process described below:

Fund applies a broad interpretation of sustainability. Both environmental and social characteristics are promoted through the application of the Management Company's proprietary sustainability approach. This is ensured by the application of the Management Company's ESG toolbox as part of the investment process.

A distinction must be made between direct investments in securities, investments in investment funds managed by the management company and investments in investment funds managed by third party management companies.

## Direct investments in securities and investments in investment funds (indirect investments) managed by the management company

Ex	clusion Crit	eria		nalysis / n Class					Impact	
Minimum criteria	Exclusion criteria	Norm-based Screening	ESG Risk Analysis	Best in Class	Integration	Engagement	Voting	Thematic funds	Focused sustainability Imp	Fulfill Austrian ecolabel or FNG label criteria
✓	~	$\checkmark$	√	$\checkmark$	~	~	√	Not app	olicable	✓

At the level of the Fund, the Management Company is pursuing the objective of achieving improvements in the following key environmental and social aspects through its proprietary sustainability approach:

- The environmental footprint of the investments held by the Fund, in particular

- the carbon footprint and the mitigation of climate change in general, and
- the water footprint and measures for the responsible use of the resource water.
- The avoidance of environmental risks
  - for the protection of biodiversity
  - the responsible management of waste and other emissions
- Social factors such as
  - the exclusion of any investments in companies that produce or deal in controversial weapons.
  - the promotion of human rights and exclusion of issuers complicit in human rights violations.
  - the promotion of good working conditions, for example in the areas workplace safety and training, and the exclusion of issuers that are complicit in labour law violations, in particular of the core standards of the ILO.
  - the promotion of diversity and the exclusion of issuers that practice discrimination.
  - The avoidance of corruption and fraud.

- The promotion of good corporate governance:

- the independence of supervisory bodies
- management remuneration
- good accounting practices
- the protection of shareholder rights

## Investments in investment funds (indirect investments) managed by third party management companies

All invested financial products managed by third party management companies shall be officially classified as Art. 8 or 9 in accordance with REG (EU) 2019/2088 by their manufacturer and comply with SFDR good governance rules where applicable.

In addition, the sustainable/ESG investment process of all such investment funds undergo a pre investment due diligence. Only financial products demonstrating an ESG selection process and ESG criteria similar to those of ERSTE RESPONSIBLE funds will be whitelisted for investment. Compliance with this requirement is reviewed on a regular basis. Funds, which's ESG standard no longer meet the ERSTE RESPONSIBLE standards are deleted from the whitelist and divested in the best interests of the investors.

Based on the management company's ESG fund selection criteria and the analysis of the investment process, as disclosed by the respective third-party manufacturer, it is expected that third-party funds

demonstrate similar environmental and social characteristics as funds managed by the management company. Nevertheless, differences can persist.

Therefore the environmental and/or social characteristics promoted by these financial products are those declared by their respective producer in compliance with the regulation.

#### Sustainability

indicators measure how the environmental or social characteristics promoted by the financial product are attained.

#### How did the sustainability indicators perform?

## Direct investments in securities and investments in investment funds (indirect investments) managed by the management company

Compliance with the social and environmental characteristics of the Fund is evaluated on the basis of the following indicators:

#### **ESGenius score**:

The ESGenius score depicts the ESG risk profile and quality of the ESG management of the issuer. It provides a holistic view of the performance of the analysed issuer in terms of the sustainability focuses listed above.

The minimum score required for the Fund and the average score of the investments held by the Fund are both considered.

Indicator 1: Compliance with the minimum score required for the Fund expressed in per cent of the fund assets

100% of the fund assets comply with the Fund's exclusion criteria.

Indicator 2: Average score of the investments held by the Fund 67.29 of 100 (As of 12/30/2022)

#### **Exclusion criteria:**

Continuous compliance with the Fund's exclusion criteria is assessed. This verification is performed daily by the Management Company's Risk Management department.

Indicator: Compliance with the Fund's exclusion criteria 100% of the fund assets comply with the Fund's exclusion criteria.

#### **Sustainable Development Goals:**

The Management Company assesses and reports to what degree the investments held by the Fund contribute to the 17 United Nations Sustainable Development Goals (SDGs). The contributions to the individual goals and the positive and negative overall contribution to the SDGs are reported.

Indicator 1: Share of the fund assets that makes a positive contribution to each of the 17 SDGs (As of 12/30/2022)

SDG	% fund volume
No Poverty #1	0.00
No Hunger #2	0.00
Good Health and Well Being #3	7.00
Quality Education #4	0.00
Gender Equality #5	0.00
Clean Water and Sanitation #6	0.00
Affordable and Clean Energy #7	3.00
Decent Work and Economic Growth #8	0.00
Industry, Innovation and Infrastructure #9	0.00
Reducing Inequality #10	5.00

Sustainable Cities and Communities #11	1.00
Responsible Consumption and Production #12	0.00
Climate Action #13	3.00
Life Below Water #14	0.00
Life on Land #15	1.00
Peace, Justice and Strong Institutions #16	0.00
Partnerships for the Goals #17	0.00

Indicator 2: Share of the fund assets that makes an overall positive contribution to the SDGs 64.00% of the fund holdings make a positive SDG contribution as of 12/30/2022

Indicator 3: Share of the fund assets that makes an overall negative contribution to the SDGs 36.00% of the fund holdings make a negative SDG contribution as of 12/30/2022

A comprehensive description of the indicators, the most important contributions to the SDGs broken down by issuer, and the methodology upon which the calculation is based can be viewed on the Management Company's website:

https://www.erste-am.at/en/private-investors/sustainability/publications-and-guidelines/green-pledge#sdg-report

#### **Carbon footprint:**

The Management Company calculates the Fund's carbon footprint based on the 12-month avarage of scope 1 + 2 greenhouse gas emissions

Indicator: Carbon footprint The carbon footprint of the Fund amounts to 165.79 tones per 1 million EURO sales (As of 12/31/2022)

A description of the indicators and the methodology upon which the calculation is based can be viewed on the Management Company's website: <u>https://www.erste-am.at/en/private-investors/sustainability/responsible#co2-footprint</u>

The indicator is calculated as far as there is sufficient data in the calculation systems.

In case of subfunds, these factors are tracked based upon available look-trough data. Tracking is only guaranteed for investment funds managed by the management company.

### Investments in investment funds (indirect investments) managed by third party management companies

- Compliance with the management company's ESG fund whitelist:

All invested financial products managed by third party management companies shall be officially classified as Art. 8 or 9 in accordance with REG (EU) 2019/2088 by their manufacturer and comply with SFDR good governance rules where applicable.

In addition, the sustainable/ESG investment process of all such investment funds undergo a pre investment due diligence. Only financial products demonstrating an ESG selection process and ESG criteria similar to those of ERSTE RESPONSIBLE funds will be whitelisted for investment. Compliance with this requirement is reviewed on a regular basis. Funds, which's ESG standard no longer meet the ERSTE RESPONSIBLE standards are deleted from the whitelist and divested in the best interests of the investors.

- Third party financial product environmental and/or social characteristics:

The environmental and/or social indicators used to measure the attainment of their respective environmental and social characteristics promoted by these financial products are those declared by their respective manufacturers in compliance with the regulation.

Based on the management companies' ESG fund selection criteria and the analysis of the investment process, as disclosed by the respective manufacturer, it is expected that third party funds demonstrate similar environmental and social characteristics as funds managed by the management company. Nevertheless, differences can persist.

#### …and compared to previous periods?

Not applicable

### What were the objectives of the sustainable investments that the financial product partially made and how did the sustainable investment contribute to such objectives?

The social and environmental objectives of the Fund correspond to the focuses presented above. The Fund's sustainable investment process ensures that no investments are made in issuers that violate these criteria. In addition, security selection taking the ESGenius score into account results in issuers being preferred for the portfolio that have a lower risk of adverse impacts on the environmental and social objectives of the Fund, and that make a positive environmental and/or social contribution through their exemplary management of these risks.

All issuers in which the Fund invests are analysed and selected before acquisition on the basis of a predefined sustainability process. The proprietary ESGenius process provides a comprehensive ESG analysis of each issuer based on its specific ESG risk profile and the measures taken to mitigate these risks. Based on the results of this analysis, the ESGenius rating, only those issuers that achieve a score of at least 30 (Emerging Markets, High Yield) or 50 (Developed Markets) of 100 possible points are eligible for investment based on a best-in-class approach. This minimum score can be higher depending on the sector of the economy in which the issuer is active. All issuers are also evaluated for violations of the Fund's exclusion criteria. This excludes at least half of the analysed issuers from the eligible universe of the Fund. The investment universe is assessed for compliance with these criteria at least once per quarter and updated as needed. Compliance with the eligible investment universe is verified daily. Securities from issuers that no longer meet the sustainability criteria of the Fund are sold while protecting Unit-holder interests.

Investments in sovereign bonds are subject to similar, specific analysis. The minimum ESGenius Score for investment in sovereign bonds is 30 (Emerging Markets, High Yield) or 70 (Developed Markets) out of 100 points.

Moreover, social, and environmental characteristics are promoted by applying exclusion criteria.

These are available on the website of the management company: <u>https://www.erste-am.at/en/private-investors/sustainability/publications-and-guidelines</u>

The Management Company also exercises an active ownership function. Through engagement with issuers in the analysed investment universe, contributions are made to the improvement of the environmental and social performance of these companies.

The focus topics of the ESG analysis, selection process, and active ownership practices are adapted to the specific ESG risk profile of each issuer.

Investments in sovereign bonds are not covered by the fund management company's active ownership programmes.

## Investments in investment funds (indirect investments) managed by third party management companies

All invested financial products managed by third party management companies shall be officially classified as Art. 8 or 9 in accordance with REG (EU) 2019/2088 by their manufacturer and comply with SFDR good governance rules where applicable.

In addition, the sustainable/ESG investment process of all such investment funds undergo a pre investment due diligence. Only financial products demonstrating an ESG selection process and ESG criteria similar to those of ERSTE RESPONSIBLE funds will be whitelisted for investment. Compliance with this requirement is reviewed on a regular basis. Funds, which's ESG standard no longer meet the ERSTE RESPONSIBLE standards are deleted from the whitelist and divested in the best interests of the investors. Based on the management companies' ESG fund selection criteria and the analysis of the investment process, as disclosed by the respective manufacturer, it is expected that third party funds demonstrate similar environmental and social characteristics as funds managed by the management company. Nevertheless, differences can persist.

Therefore the objectives of the sustainable investments that these financial products partially intends to make and the ways the sustainable investment contribute to such objectives are those defined by their respective producers.

#### Principal adverse

**impacts** are the most significant negative impacts of investment decisions on sustainability factors relating to environmental, social and employee matters, respect for human rights, antic orruption and antibribery matter s.

## How did the sustainable investments that the financial product partially made not cause significant harm to any environmental or social sustainable investment objective?

## Direct investments in securities and investments in investment funds (indirect investments) managed by the management company

The sustainable investments described below, which comprise part of this financial product, do no significant harm to the environmental or social sustainable investment objectives because this financial product invests solely in issuers that have been qualified as sustainable by the Management Company based on the sustainable investment process described above. This categorisation sets forth that issuers may have no significant adverse impacts on environmental or social factors, as such a violation would preclude an investment based on the binding ESG characteristics of this investment process.

## Investments in investment funds (indirect investments) managed by third party management companies

All invested financial products managed by third party management companies shall be officially classified as Art. 8 or 9 in accordance with REG (EU) 2019/2088 by their manufacturer and comply with SFDR good governance rules where applicable.

In addition, the sustainable/ESG investment process of all such investment funds undergo a pre investment due diligence. Only financial products demonstrating an ESG selection process and ESG criteria similar to those of ERSTE RESPONSIBLE funds will be whitelisted for investment. Compliance with this requirement is reviewed on a regular basis. Funds, which's ESG standard no longer meet the ERSTE RESPONSIBLE standards are deleted from the whitelist and divested in the best interests of the investors.

In the case of investments in Funds (indirect investments), these factors are determined using the available data. The determination of the data is guaranteed only for Funds managed by the Management Company.

The objectives of the sustainable investments partially made with these financial products and how the sustainable investments partially made with these financial products do not cause significant harm to an environmental or social sustainable investment objective are defined by their respective manufacturers.

## How were the indicators for adverse impacts on sustainability factors taken into account?

## Direct investments in securities and investments in investment funds (indirect investments) managed by the management company

The principal adverse impacts (PAI) on sustainability factors were taken into account during the reporting period through the application of social and environmental exclusion criteria.

These can be viewed on the Management Company's website: <u>https://www.erste-am.at/de/private-anleger/nachhaltigkeit/publikationen-und-richtlinien</u>

All 14 PAIs from Table 1 of Regulation (EU) 2019/2088 that apply to the Fund were taken into account. The Fund also takes the following PAIs from Tables 2 and 3 into account:

Indicator 8 (Table 2) - Exposure to areas of high water stress (share of investments in investee companies with sites located in areas of high water stress without a water management policy)  Indicator 14 (Table 3) - Number of identified cases of severe human rights issues and incidents (number of cases of severe human rights issues and incidents connected to investee companies on a weighted average basis)

In addition, all issuers in which the Fund invests are analysed and selected before acquisition on the basis of a predefined sustainability process. The proprietary ESGenius process provides a comprehensive ESG analysis of each issuer based on its specific ESG risk profile and the measures taken to mitigate these risks. Based on the results of this analysis, the ESGenius rating, only those issuers that achieve at least an ESGenius score on the predefined minimum score are eligible for investment. This minimum score can be higher depending on the sector of the economy in which the issuer is active.

This excludes at least half of the analysed issuers from the eligible universe of the Fund.

The investment universe is assessed for compliance with these criteria at least once per quarter and updated as needed. Compliance with the eligible investment universe is verified daily. Securities from issuers that no longer meet the sustainability criteria of the Fund are sold while protecting Unit-holder interests.

During the reporting period, this led to a significant reduction in the principal adverse impacts on sustainability factors from the investments held by the Fund.

### Investments in investment funds (indireact investments) managed by third party management companies

All invested financial products managed by third party management companies shall be officially classified as Art. 8 or 9 in accordance with REG (EU) 2019/2088 by their manufacturer and comply with SFDR good governance rules where applicable.

In addition, the sustainable/ESG investment process of all such investment funds undergo a pre investment due diligence. Only financial products demonstrating an ESG selection process and ESG criteria similar to those of ERSTE RESPONSIBLE funds will be whitelisted for investment. Compliance with this requirement is reviewed on a regular basis. Funds, which's ESG standard no longer meet the ERSTE RESPONSIBLE standards are deleted from the whitelist and divested in the best interests of the investors.

Based on the management companies' ESG fund selection criteria and the analysis of the investment process, as disclosed by the respective manufacturer, it is expected that third party funds demonstrate similar environmental and social characteristics as funds managed by the management company. Nevertheless, differences can persist.

The indicators for negative impacts on the sustainability factors were therefore taken into account in the way they were defined by the respective manufacturers.

#### Were sustainable investments aligned with the OECD Guidelines for Multinational Enterprises and the UN Guiding Principles on Business and Human Rights? Details: Direct investments in securities and investments in investment funds (indirect investments) managed by the management company

By applying the exclusion criteria described above and taking the ESG analysis into account in selection, the sustainability approach of the Fund ensures compliance with the OECD Guidelines for Multinational Enterprises and the UN Guiding Principles on Business and Human Rights, including the principles and rights set out in the eight fundamental conventions identified in the Declaration of the International Labour Organization on Fundamental Principles and Rights at Work and the International Bill of Human Rights.

## Investments in investment funds (indireact investments) managed by third party management companies

All invested financial products managed by third party management companies shall be officially classified as Art. 8 or 9 in accordance with REG (EU) 2019/2088 by their manufacturer and comply with SFDR good governance rules where applicable.

These were assessed and complied with throughout the reporting period as described above.

The EU Taxonomy sets out a "do not significant harm" principle by which Taxonomy-aligned investments should not significantly harm EU Taxonomy objectives and is accompanied by specific Union criteria.

The "do no significant harm" principle applies only to those investments underlying the financial product that take into account the Union criteria for environmentally sustainable economic activities. The investments underlying the remaining portion of this financial product do not take into account the Union criteria for environmentally sustainable economic activities.

Any other sustainable investments must also not significantly harm any environmental or social objectives.



#### How did this financial product consider principal adverse impacts on sustainability factors?

### Direct investments in securities and investments in investment funds (indirect investments) managed by the management company

The Management Company takes into account the principal adverse impacts (PAI) on sustainability factors in the investment strategy of this Fund.

The process described here was complied with throughout the reporting period.

All climate and other environment-related indicators and indicators for social and employee, respect for human rights, anti-corruption, and anti-bribery matters as set forth in Annex I to Regulation (EU) 2022/1288 are taken into account in principle. However, it must be noted that not every indicator is relevant for every investment made by the Fund. The investment process ensures that all environmental, social, and corporate governance criteria that are relevant for the assessment of the respective investment are taken into account in the assessment of that investment.

In addition to taking the above indicators into account, the investment process also employs the optional indicators from Tables 2 and 3 of Annex I to Regulation (EU) 2022/1288 where sufficient data is available

The Management Company considers the avoidance of greenhouse gas emissions, the responsible use of water, and respecting human rights to be the most important PAI.

Fundamentally, the PAI are taken into account not using quantitative requirements, but through the structured inclusion of the respective criteria in the sustainability analysis that is part of the Fund's investment process.

The most important PAI of the Fund are taken into account through multiple elements of the investment process. The following table shows the key process elements where this occurs on the basis of the Management Company's ESG toolbox.

		Exclu	ision C	riteria		nalysis / n Class					act	abel	
Prine	cipal Adverse Impacts (PAI)	Minimum Criteria	Exclusions	Normsbased Screening	ESG Risk Analysis	Best in Class	Integration	Engagement	Voting	Themed Funds	Focused sustainability impact	Austrian ECO label / FNG label	
	Greenhouse gas emissions	~	√		$\checkmark$	√		1	1				
nment	Biodiversity	~			$\checkmark$	√		√	1				
Environment	Water				√	√		√	1				
	Waste		$\checkmark$		$\checkmark$	√		√	1	not applicable		abla	
8	UN Global Compact		√	~	√	√		1	~			able	
employ	OECD Guidelines for Multinational Enterprise		$\checkmark$	√	$\checkmark$	√		√	√				
Social & employee matters	Gender equality		√	√	$\checkmark$	$\checkmark$		√	√				
S	Controversial weapons	~											

#### Erste Asset Management ESG-Toolbox – PAI Consideration

In this, measures including the following are taken:

- 1. GHG emissions
- 2. Carbon footprint
- 3. GHG intensity of investee companies
- 4. Exposure to companies active in the fossil fuel sector
- 5. Share of non-renewable energy consumption and production
- 6. Energy consumption intensity per high impact climate sector
- 7. Activities negatively affecting biodiversity-sensitive areas
- 8. Emissions to water
- 9. Hazardous waste and radioactive waste ratio
- 10. Violations of UN Global Compact principles and Organisation for Economic Cooperation and Development (OECD) Guidelines for Multinational Enterprises
- 11. Lack of processes and compliance mechanisms to monitor compliance with UN Global Compact principles and OECD Guidelines for Multinational Enterprises
- 12. Unadjusted gender pay gap
- 13. Board gender diversity
- 14. Exposure to controversial weapons (anti-personnel mines, cluster munitions, chemical weapons and biological weapons)

The most important PAI from investments in government bonds are also taken into account. The following table shows the key process elements where this occurs on the basis of the Management Company's ESG toolbox.

Erste Asset Management ESG-Toolbox – PAI Considerat	ion
---	-----

		Exclu	ision C	riteria		nalysis / n Class					act	abel
Prin	icipal Adverse Impacts (PAI)	Minimum Criteria	Exclusions	Normsbased Screening	ESG Risk Analysis	Best in Class	Integration	Engagement	Voting	Themed Funds	Focused sustainability impact	Austrian ECO label / FNG label
Environ- ment	Greenhouse gas emissions		1	√	V	~	√					
Social	Social regulations in internation treaties, conventions as well as UN principles		~	√	V	~	V		not	applica	able	

The PAI are taken into account at the level of the ESG analysis as well as by applying relevant exclusion criteria and integrating the financial analysis of the selected bonds.

This covers the following PAI:

- 15. GHG intensity
- 16. Investee countries subject to social violations

## Investments in investment funds (indirect investments) managed by third party management companies

All invested financial products managed by third party management companies shall be officially classified as Art. 8 or 9 in accordance with REG (EU) 2019/2088 by their manufacturer and comply with SFDR good governance rules where applicable.

In addition, the sustainable/ESG investment process of all such investment funds undergo a pre investment due diligence. Only financial products demonstrating an ESG selection process and ESG criteria similar to those of ERSTE RESPONSIBLE funds will be whitelisted for investment. Compliance with this requirement is reviewed on a regular basis. Funds, which's ESG standard no longer meet the ERSTE RESPONSIBLE standards are deleted from the whitelist and divested in the best interests of the investors.

Based on the management companies' ESG fund selection criteria and the analysis of the investment process, as disclosed by the respective manufacturer, it is expected that third party funds demonstrate similar environmental and social characteristics as funds managed by the management company. Nevertheless, differences can persist.

Therefore, the indicators for negative impacts on the sustainability factors were taken into account, in the way, they were defined by the respective manufacturers.



The list includes the investments constituting **the greatest proportion of investments** of the financial product during the reference period which is:

#### What were the top investments of this financial product?

Largest investments	Sector	% Assets	Country
DE0001102580 - BUNDANL.V.22/32	0 - PUBLIC ADMINISTRATION AND DEFENCE; COMPULSORY SOCIAL SECURITY	0.58	DE
DE0001102515 - BUNDANL.V.20/35	0 - PUBLIC ADMINISTRATION AND DEFENCE; COMPULSORY SOCIAL SECURITY	0.56	DE
US5949181045 - MICROSOFT DL-,00000625	J - INFORMATION AND COMMUNICATION	0.40	US
US0378331005 - APPLE INC.	C - MANUFACTURING	0.34	US

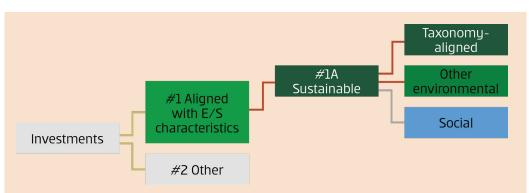
AT0000A1K9C8 - 0ESTERR. 16/26	0 - PUBLIC ADMINISTRATION AND DEFENCE; COMPULSORY SOCIAL SECURITY	0.25	AT
CND100047752 - CHINA 21/28	0 - PUBLIC ADMINISTRATION AND DEFENCE; COMPULSORY SOCIAL SECURITY	0.24	CN
CND100045210 - CHINA 21/26	0 - PUBLIC ADMINISTRATION AND DEFENCE; COMPULSORY SOCIAL SECURITY	0.23	CN
NZGOVDT427C1 - NEW ZEALD 2027	0 - PUBLIC ADMINISTRATION AND DEFENCE; COMPULSORY SOCIAL SECURITY	0.23	NZ
DE0001141851 - BUNDESOBL.V.22/27 S.185	0 - PUBLIC ADMINISTRATION AND DEFENCE; COMPULSORY SOCIAL SECURITY	0.23	DE
AU3TB0000168 - AUSTRALIA 2025 139	0 - PUBLIC ADMINISTRATION AND DEFENCE; COMPULSORY SOCIAL SECURITY	0.23	AU
CND100047QT4 - CHINA 21/31	0 - PUBLIC ADMINISTRATION AND DEFENCE; COMPULSORY SOCIAL SECURITY	0.22	CN
DK0009923138 - DANSKE STAT 2025	0 - PUBLIC ADMINISTRATION AND DEFENCE; COMPULSORY SOCIAL SECURITY	0.21	DK
IT0005402117 - ITALIEN 20/36	0 - PUBLIC ADMINISTRATION AND DEFENCE; COMPULSORY SOCIAL SECURITY	0.21	IT
DE0001030567 - BUNDANL.V. 15/26 INFL.LKD	0 - PUBLIC ADMINISTRATION AND DEFENCE; COMPULSORY SOCIAL SECURITY	0.20	DE
DE0001030559 - BUNDANL.V. 14/30 INFL.LKD	0 - PUBLIC ADMINISTRATION AND DEFENCE; COMPULSORY SOCIAL SECURITY	0.18	DE

#### What was the proportion of sustainability-related investments?



#### Asset allocation describes the share of investments in specific assets.

#### What was the asset allocation?



**#1 Aligned with E/S characteristics** includes the investments of the financial product used to attain the environmental or social characteristics promoted by the financial product.

**#2 Other** includes the remaining investments of the financial product which are neither aligned with the environmental or social characteristics, nor are qualified as sustainable investments.

The category **#1 Aligned with E/S characteristics** covers:

- The sub-category **#1A Sustainable** covers environmentally and socially sustainable investments.
- The sub-category **#1B Other E/S characteristics** covers investments aligned with the environmental or social characteristics that do not qualify as sustainable investments.

During the reporting period, the Fund invested 87.97 % of the fund assets in sustainable investments in accordance with Article 2 number 17 of Regulation (EU) 2019/2088.

Of this, 2.21 % were environmentally sustainable investments in accordance with the Taxonomy Regulation (EU) 2020/852.

Other environmentally sustainable investments comprised 85.77 % of the fund assets.

87.97 % of the fund assets fulfil the characteristics of socially sustainable investments.

Other investments in the sense of #2 accounted for 12.03 %.

All investments must confirm with this sustainability approach at the time of purchase, and thus qualify as sustainable in the sense of the Regulation. In the event that an investment is identified as no longer qualifying as sustainable during the regular update of the ESG analysis, it must be sold while protecting the interests of Unit-holders.

#### In which economic sectors were the investments made?

.

Economic sectors	% Share
K - FINANCIAL AND INSURANCE ACTIVITIES	36.75
0 - PUBLIC ADMINISTRATION AND DEFENCE; COMPULSORY SOCIAL SECURITY	26.50
C - MANUFACTURING	11.05
M - PROFESSIONAL, SCIENTIFIC AND TECHNICAL ACTIVITIES	8.52
J - INFORMATION AND COMMUNICATION	5.91
G - WHOLESALE AND RETAIL TRADE; REPAIR OF MOTOR VEHICLES AND MOTORCYCLES	2.13
H - TRANSPORTATION AND STORAGE	1.91
D - ELECTRICITY, GAS, STEAM AND AIR CONDITIONING SUPPLY	1.80
B - MINING AND QUARRYING	1.46
L - REAL ESTATE ACTIVITIES	1.04
F - CONSTRUCTION	0.72
N - ADMINISTRATIVE AND SUPPORT SERVICE ACTIVITIES	0.64
Q - HUMAN HEALTH AND SOCIAL WORK ACTIVITIES	0.47
S - OTHER SERVICE ACTIVITIES	0.40
I - ACCOMMODATION AND FOOD SERVICE ACTIVITIES	0.27
E - WATER SUPPLY; SEWERAGE, WASTE MANAGEMENT AND REMEDIATION ACTIVITIES	0.23
NA - NOT AVAILABLE	0.09
R - ARTS, ENTERTAINMENT AND RECREATION	0.06
P - EDUCATION	0.03
A - AGRICULTURE, FORESTRY AND FISHING	0.01



• **turnover** reflects the "greenness" of

with the EU Taxonomy?

The graphs below show in green the percentage of investments that were aligned with

taxonomy-alignment of sovereign bonds\*, the first graph shows the Taxonomy alignment

the EU Taxonomy. As there is no appropriate methodology to determine the

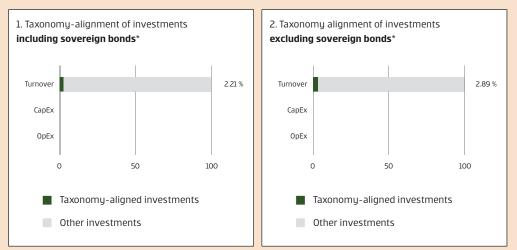
To what extent were the sustainable investments with an environmental objective aligned

investee companies today.

#### • capital expenditure (CapEx) shows the green investments made by investee companies, relevant for a transition to a green economy.

operational
 expenditure (OpEx)
 reflects the green
 operational
 activities of
 investee
 companies.

#### in relation to all the investments of the financial product including sovereign bonds, while the second graph shows the Taxonomy alignment only in relation to the investments of the financial product other than sovereign bonds.

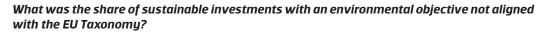


\* For the purpose of these graphs, 'sovereign bonds' consist of all sovereign exposures

*What was the share of investments made in transitional and enabling activities?* No data available.

How did the percentage of investments that were aligned with the EU Taxonomy compare with previous reference periods?

Not relevant for the first reporting period.



Other environmentally sustainable investments comprised 85.77 % of the fund assets.

#### Enabling activities

directly enable other activities to make a substantial contribution to an environmental objective.

### Transitional activities are

activities for which low-carbon alternatives are not yet available and among others have greenhouse gas emission levels corresponding to the best performance.





#### What was the share of socially sustainable investments?

87.97 % of the fund assets qualify as socially sustainable investments.

Ľ
---

What investments were included under "other", what was their purpose and were there any minimum environmental or social safeguards?

## Direct investments in securities and investments in investment funds (indirect investments) managed by the management company

Item #2 Other consists solely of demand deposits, time deposits, and derivatives held for liquidity management and hedging purposes. At present, these assets are viewed as being neutral from an environmental and social perspective. No other investments fall under this item #2.

All other investments held in the Fund (#1 Aligned with E/S characteristics) must be qualified by the Management Company as sustainable on the basis of the predefined screening process at the time of acquisition. The application of social and environmental exclusion criteria and the proprietary ESG analysis along with the Best-In-Class approach that is based on this analysis affords a minimum degree of comprehensive basic environmental and social protection for the entire Fund.

### Investments in investment funds (indirect investments) managed by third party management companies

The purpose of investments included under "#2 Other" and any minimum environmental or social safeguards implemented by these financial products are those defined and certified by their respective manufacturers in compliance with the regulation.



What actions have been taken to meet the environmental and/or social characteristics during the reference period?

## Direct investments in securities and investments in investment funds (indirect investments) managed by the management company

The investment process described above was applied in full. The ESG criteria were complied with continuously in terms of the environmental, social, and ethical exclusion criteria as well as the ESG analysis conducted via the Management Company's proprietary ESGenius model. This was ensured by the quarterly review and updating of the eligible investment universe of the Fund and the daily checks by Risk Management of all transactions (ex-ante review) and the Fund's holdings.

The Fund is subject to the engagement policy that the Management Company has defined in accordance with Article 3g of Regulation (EU) 2007/36. This sets forth extensive focuses on environmental and social topics.

The complete engagement policy can be found on the Management Company's website: EN:

https://cdn0.erstegroup.com/content/dam/at/eam/common/files/ESG/stewardship-policy/Stewardship\_Policy\_EN.pdf

All engagement activities undertaken by the Management Company are presented in the annual engagement reports.

These can be viewed on the Management Company's website: EN:

https://www.erste-am.at/en/private-investors/sustainability/publications-and-guidelines#/active-ownership

## Investments in investment funds (indirect investments) managed by third party management companies

All invested financial products managed by external management companies must be classified as either Art. 8 or Art. 9 under Regulation (EU) 2019/2088 and, if applicable, comply with the SFDR's requirements for good governance.

### Accounting Year 2022

The monitoring of environmental or social characteristics is ensured by the investment process described above as well as by the daily review of all investments in investment funds managed by third party management companies by the risk management of the management company. It is assumed that the indirect investments held in investment funds managed by third party management companies are reviewed by the risk management processes of these management companies and therefore comply with all regulatory requirements.



### Reference

**benchmarks** are indexes to measure whether the financial product attains the environmental or social characteristics that they promote.

#### How did this financial product perform compared to the reference benchmark?

No index was assigned as a reference benchmark for the attainment of environmental and/or social objectives.

### How does the reference benchmark differ from a broad market index? Not applicable

How did this financial product perform with regard to the sustainability indicators to determine the alignment of the reference benchmark with the environmental or social characteristics promoted?

Not applicable

- How did this financial product perform compared with the reference benchmark? Not applicable
- How did this financial product perform compared with the broad market index? Not applicable

### **Fund Rules**

The Fund Rules for YOU INVEST GREEN solid, jointly owned fund pursuant to the Austrian Investment Fund Act (Investmentfondsgesetz; InvFG) 2011 as amended, were approved by the Austrian Financial Market Authority (FMA).

The Fund is an undertaking for collective investment in transferable securities (UCITS) and is managed by Erste Asset Management GmbH (the "Management Company" in the following), which has its registered office in Vienna.

#### Article 1 Fund Units

The joint ownership of the fund assets is evidenced by certificates having the characteristics of a bearer unit.

The unit certificates are depicted in separate global certificates for each unit category. For this reason, individual unit certificates cannot be issued.

#### Article 2 Depositary Bank (Depositary)

The depositary bank (depositary) appointed for the Fund is Erste Group Bank AG, Vienna.

The payment offices for unit certificates are the depositary bank (depositary) and any other payment offices named in the prospectus.

#### Article 3 Investment Instruments and Principles

The following assets may be selected for the Fund in accordance with the InvFG.

YOU INVEST GREEN solid seeks to generate stable capital growth with a low level of volatility (solid).

The Fund invests at least 51% of its assets in financial instruments from issuers that have been categorised by the Management Company as sustainable on the basis of a predefined screening process.

The Fund can purchase equities, bonds, and/or money market instruments. The specified assets can be purchased directly or indirectly through investment funds or derivatives.

The Management Company is not subject to any restrictions in the selection of the instrument issuers or the issuers of the securities included in the respective funds with regard to the locations of their registered offices or the respective economic sectors in which they are active.

The fund assets are invested in the following instruments in accordance with the investment focus described above.

The Fund may invest in units in investment funds with investment restrictions that deviate from those of the Fund in terms of the investment focus described above and the restrictions regarding investment instruments defined below. This will not impair compliance with the investment focus described above at any time.

a) Transferable securities

Transferable securities (including securities with embedded derivative financial instruments) may comprise up to 100% of the fund assets.

b) Money market instruments

Money market instruments may comprise up to 100% of the fund assets.

c) Transferable securities and money market instruments

The Fund may purchase transferable securities and money market instruments that are not fully paid up as well as subscription rights for these types of instruments and other financial instruments that are not fully paid up.

Transferable securities and money market instruments may be purchased for the Fund when they meet the criteria regarding listing or trading on a regulated market or a securities exchange pursuant to the InvFG.

Transferable securities and money market instruments that do not meet the criteria described in the previous paragraph may comprise up to 10% of the fund assets in total.

#### d) Units in investment funds

Units in investment funds (UCITS, UCI) may comprise up to 20% of the fund assets per individual issue and may comprise up to 100% in aggregate total, provided that the target funds themselves (UCITS or UCI) do not invest more than 10% of their fund assets in units of other investment funds.

Units in UCIs may make up no more than 30% of the fund assets.

e) Derivative financial instruments

Derivative financial instruments can be used as part of the investment strategy and for hedging purposes, and may comprise up to 35% of the fund assets.

f) Risk measurement method(s) of the Fund

The Fund applies the following risk measurement methods: commitment approach

The commitment value is determined according to § 3 of the 4th FMA Regulation on Risk Calculation and Reporting of Derivative Instruments (4. Derivate-Risikoberechnungs- und MeldeV) as amended.

Please refer to the prospectus for detailed information.

g) Demand deposits or deposits with the right to be withdrawn

Demand deposits and deposits with the right to be withdrawn with a maximum term of 12 months may comprise up to 100% of the fund assets.

There are no minimum bank balance requirements.

h) Acceptance of short-term loans

The Management Company may accept short-term loans for the account of the Fund up to an amount of 10% of the total fund assets.

i) Repurchase agreements

Does not apply.

j) Securities lending

Securities lending transactions may comprise up to 30% of the fund assets.

Investment instruments may only be purchased for the entire Fund and not for individual unit categories or groups of unit categories.

This does not apply to currency hedging transactions, however. Such transactions can also be concluded solely for a single unit category. Expenses and income resulting from currency hedging transactions shall be allocated solely to the respective unit category.

#### Article 4 Issue and Redemption Procedure

The unit value shall be calculated in the currency of the respective unit category.

The unit value is calculated at the same time as the issue and redemption price.

#### Issue of units and front-end surcharge

The issue price will be calculated and units issued on each Austrian exchange trading day with the exception of bank holidays.

The issue price shall be made up of the unit value plus a surcharge per unit amounting to up to 3.00% to cover the costs incurred by the Management Company in issuing the unit, rounded up to the next equivalent sub-unit of the currency unit specified for the respective unit category in the prospectus.

The Management Company shall be entitled to apply a sliding front-end surcharge scale at its own discretion.

There is no limit on the issue of units in principle. However, the Management Company reserves the right to temporarily or permanently suspend the issue of unit certificates.

#### Redemption of units and back-end commission

The redemption price will be calculated and units redeemed on each Austrian exchange trading day with the exception of bank holidays.

#### YOU INVEST GREEN solid

The redemption price is the unit value rounded down to the next equivalent sub-unit of the currency unit specified for the respective unit category in the prospectus.

No back-end commission will be charged.

Upon request by the Unit-holder, his units shall be redeemed at the current redemption price in return for the unit certificate.

#### Article 5 Accounting Year

The accounting year of the Fund is identical to the calendar year.

#### Article 6 Unit Categories and Use of Earnings

The Fund features three different unit categories and the corresponding certificates: dividend-bearing units, non-dividend-bearing units with capital gains tax payment, and non-dividend-bearing units without capital gains tax payment, with certificates being issued for one unit each and also for fractional units.

Various unit categories may be issued for this Fund. The creation of unit categories and the issue of units of a specific category shall be decided at the discretion of the Management Company.

#### Use of earnings for dividend-bearing units

The earnings generated during the accounting year (interest and dividends) less all costs can be distributed as deemed appropriate by the Management Company. Dividend disbursement may be omitted in the interests of the Unit-holders. Dividends may also be disbursed at the discretion of the Management Company from earnings generated by the sale of fund assets, including subscription rights. Disbursements of fund assets and interim dividends may be paid.

The fund assets may in no case fall below the legally stipulated minimum volume for termination as a result of dividend disbursements.

The amounts shall be paid to the holders of dividend-bearing units on or after 1 April of the following accounting year. The remaining amount shall be carried forward.

An amount calculated in accordance with the InvFG must also be paid out on or after 1 April to cover the capital gains tax assessed by the tax authorities on the dividend-equivalent earnings from the fund units unless the Management Company provides suitable proof from the banks managing the corresponding securities accounts that the unit certificates can only be held by Unit-holders who are not subject to Austrian personal income tax or corporation tax or who meet the conditions for exemption from capital gains tax according to § 94 of the Austrian Income Tax Act (Einkommensteuergesetz) at the time of payment.

#### Use of earnings for non-dividend-bearing units with capital gains tax payment (non-dividend-bearing units)

The earnings generated by the Fund during the accounting year less all costs will not be paid out. In the case of non-dividend-bearing units, an amount calculated in accordance with the InvFG must be paid out on or after 1 April to cover the capital gains tax assessed by the tax authorities on the dividend-equivalent earnings from the fund units unless the Management Company provides suitable proof from the banks managing the corresponding securities accounts that the unit certificates can only be held by Unit-holders who are not subject to Austrian personal income tax or corporation tax or who meet the conditions for exemption from capital gains tax according to § 94 of the Austrian Income Tax Act (Einkommensteuergesetz) at the time of payment.

#### Use of earnings for non-dividend-bearing units without capital gains tax payment (KESt-exempt non-dividend-bearing units)

The earnings generated by the Fund during the accounting year less all costs will not be paid out. No payment pursuant to the InvFG will be made. The reference date for the exemption from KESt payment for the profit for the year for the purposes of the InvFG shall be 1 April of the following accounting year.

The Management Company shall provide suitable proof from the banks managing the corresponding securities accounts that the unit certificates could only be held by Unit-holders who are not subject to Austrian personal income tax or corporation tax or who met the conditions for exemption from capital gains tax according to § 94 of the Austrian Income Tax Act (Einkommensteuergesetz) at the time of payment.

If these requirements are not met at the time of payment, the amount calculated pursuant to the InvFG must be paid out by the credit institution managing the respective securities account.

#### Article 7 Management Fee, Compensation for Expenses, Liquidation Fee

The Management Company shall receive an annual fee for its administrative activities amounting to up to 0.60% of the fund assets as calculated and accrued on the basis of the daily fund volume. The fee will be charged to the fund assets once per month.

The Management Company shall be entitled to compensation for all expenses incurred in the administration of the Fund.

The Management Company shall be entitled to apply a sliding management fee scale at its own discretion.

The costs for the introduction of new unit categories for existing investment funds shall be assessed against the unit price of the new unit categories.

Upon liquidation of the Fund, the party processing the liquidation shall receive a fee in the amount of 0.50% of the fund assets.

Further information and details about this Fund can be found in the prospectus.

### Annex to the Fund Rules

#### List of exchanges with official trading and organised markets (As of October 2021)

### 1. Exchanges with official trading and organised markets in the Member States of the EEA as well as exchanges in European countries outside of the EEA considered to be equivalent to regulated markets

Every Member State must maintain a current list of the authorised markets within its territory. This list must be submitted to the other Member States and the Commission.

According to this provision, the Commission is required to publish a list of the regulated markets registered with it by the Member States once per year.

Because of lower entry barriers and specialisation in different trading segments, the list of "regulated markets" is subject to significant changes. For this reason, the Commission will publish an up-to-date version of the list on its official website in addition to the annual publication of a list in the Official Journal of the European Union.

Regulated Market, ICE FUTURES EUROPE, ICE FUTURES EUROPE - AGRICULTURAL PRODUCTS DIVISION, ICE FUTURES EUROPE - FINANCIAL PRODUCTS DIVISION, ICE FUTURES EUROPE - EQUITY PRODUCTS DIVISION and Gibraltar Stock Exchange

#### 1.1. The currently valid list of regulated markets can be found at

https://registers.esma.europa.eu/publication/searchRegister?core=esma\_registers\_upreg \*

#### **1.2.** The following exchanges are included in the list of regulated markets:

1.2.1 Luxembourg:

Euro MTF Luxembourg

#### 1.3. Recognised markets in the EEA according to § 67 (2) 2 InvFG:

Markets in the EEA that have been classified as recognised markets by the competent supervisory authorities.

#### 2. Exchanges in European countries outside of the EEA

2.1.	Bosnia and Herzegovina:	Sarajevo, Banja Luka
2.2.	Montenegro:	Podgorica
2.3.	Russia:	Moscow Exchange
2.4.	Switzerland:	SIX Swiss Exchange AG, BX Swiss AG
2.5.	Serbia:	Belgrade
2.6.	Türkiye:	Istanbul (only "National Market" on the stock market)
2.7.	United Kingdom of Great	
	Britain and Northern Ireland:	Cboe Europe Equities Regulated Market – Integrated Book Segment, London Metal Exchange, Cboe Europe Equities Regulated Market – Reference Price Book Segment, Cboe Europe Equities Regulated Market – Off-Book Segment, London Stock Exchange Regulated Market (derivatives), NEX Exchange Main Board (non-equity), London Stock Exchange Regulated Market, NEX Exchange Main Board (equity), Euronext London

#### 3. Exchanges in non-European countries

3.1.	Australia:	Sydney, Hobart, Melbourne, Perth
3.2.	Argentina:	Buenos Aires
3.3.	Brazil:	Rio de Janeiro, Sao Paulo
3.4.	Chile:	Santiago
3.5.	China:	Shanghai Stock Exchange, Shenzhen Stock Exchange
3.6.	Hong Kong:	Hong Kong Stock Exchange

### YOU INVEST GREEN solid

3.7.	India:	Mumbay
3.8.	Indonesia:	Jakarta
3.9.	Israel:	Tel Aviv
3.10.	Japan:	Tokyo, Osaka, Nagoya, Fukuoka, Sapporo
3.11.	Canada:	Toronto, Vancouver, Montreal
3.12.	Colombia:	Bolsa de Valores de Colombia
3.13.	Korea:	Korea Exchange (Seoul, Busan)
3.14.	Malaysia:	Kuala Lumpur, Bursa Malaysia Berhad
3.15.	Mexico:	Mexico City
3.16.	New Zealand:	Wellington, Auckland
3.17.	Peru:	Bolsa de Valores de Lima
3.18.	Philippines:	Philippine Stock Exchange
3.19.	Singapore:	Singapore Stock Exchange
3.20.	South Africa:	Johannesburg
3.21.	Taiwan:	Taipei
3.22.	Thailand:	Bangkok
3.23.	USA:	New York, NYCE American, New York Stock Exchange (NYSE), Philadelphia, Chicago,
		Boston, Cincinnati, Nasdaq
3.24.	Venezuela:	Caracas
3.25.	United Arab Emirates:	Abu Dhabi Securities Exchange (ADX)

#### 4. Organised markets in countries outside of the European Union

4.1.	Japan:	over the counter market
4.2.	Canada:	over the counter market
4.3.	Korea:	over the counter market
4.4.	Switzerland:	over the counter market of the members of the International Capital Market Association (ICMA), Zurich
4.5.	USA:	over the counter market (under the supervision of an authority such as the SEC, FINRA, etc.)

#### 5. Exchanges with futures and options markets

5.1. 5.2. 5.3.	Argentina: Australia: Brazil:	Bolsa de Comercio de Buenos Aires Australian Options Market, Australian Securities Exchange (ASX) Bolsa Brasiliera de Futuros, Bolsa de Mercadorias & Futuros, Rio de Janeiro Stock Exchange, Sao Paulo Stock Exchange
5.4.	Hong Kong:	Hong Kong Futures Exchange Ltd.
5.5.	Japan:	Osaka Securities Exchange, Tokyo International Financial Futures
		Exchange, Tokyo Stock Exchange
5.6.	Canada:	Montreal Exchange, Toronto Futures Exchange
5.7.	Korea:	Korea Exchange (KRX)
5.8.	Mexico:	Mercado Mexicano de Derivados
5.9.	New Zealand:	New Zealand Futures & Options Exchange
5.10.	Philippines:	Manila International Futures Exchange
5.11.	Singapore:	The Singapore Exchange Limited (SGX)
5.12.	South Africa:	Johannesburg Stock Exchange (JSE), South African Futures Exchange (SAFEX)
5.13.	Türkiye:	TurkDEX
5.14.	USA:	NYCE American, Chicago Board Options Exchange, Chicago Board of Trade, Chicago Mercantile Exchange, Comex, FINEX, ICE Futures US, Inc., New York, Nasdaq, New York Stock Exchange, Boston Options Exchange (BOX)

\*) To open the list, select "Regulated market" under "Entity type" in the column on the left side of the page and then click "Search" (or "Show table columns" and "Update"). The link can be changed by the ESMA.

#### Note regarding the data used

The sections Income Statement and Changes in Fund Assets, Statement of Assets and Liabilities and Details and Explanation of Tax Treatment in this annual report were prepared on the basis of data from the depositary bank for the Fund.

### The data and information provided by the depositary bank were collected with the greatest possible care and were checked solely for plausibility.

#### Note for retail funds:

Unless indicated otherwise, source: Erste Asset Management GmbH. Our languages of communication are German and English. The full prospectus and the key investor information (and any applicable changes to these documents) were published in Amtsblatt zur Wiener Zeitung in accordance with the provisions of the InvFG 2011 in the currently amended version and are available free of charge at the registered office of the Investment Firm and at the head office of the depositary bank. The exact date of most recent publication, the languages in which the key investor information is available, and any additional locations where the documents can be obtained can be viewed on the website www.erste-am.at.

www.erste-am.com www.erste-am.at