

Erste Group Bank AG - Mortgage Covered Bonds

Covered Bonds / Austria

Monitoring

Client Service Desk

Widmayer, Patrick - +49 (697) 073-0715 - Patrick.Widmayer@moodys.com Contacts

Kale, Amey - +91 (806) 113-3685 - Amey.Kale@moodys.com

All amounts in EUR (unless otherwise specified)

Monitor.CB@moodys.com

London: +44 20 7772-5454, csdlondon@moodys.com

Click on the icon to download data into Excel & to see Glossary of terms used

Click <u>here</u> to access the covered bond programme webpage on moodys.com

Data as provided to Moody's Investors Service (note 1)

Reporting as of: 30/06/2021 For information on how to read this report, see the latest Moody's Covered Bonds Sector Update

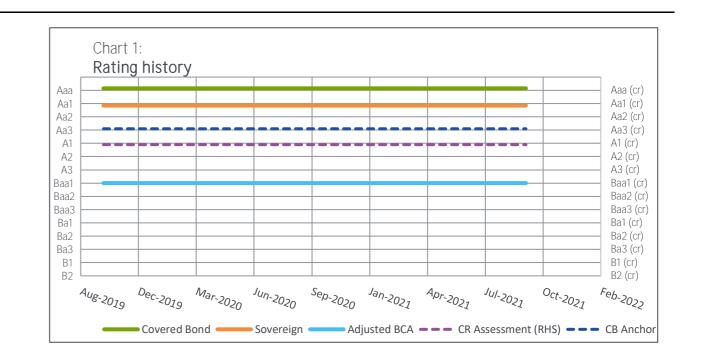
I. Programme Overview

Overview		

Year of initial rating assignment:		2006
Total outstanding liabilities:	EUR	16,665,442,769
Total assets in the Cover Pool:	EUR	22,492,843,487
Issuer name / CR Assessment:		Erste Group Bank AG / A1(cr)
Group or parent name / CR Assessment:		n/a
Main collateral type:		Residential



Ratings	
Covered bonds rating:	Aaa
Entity used in Moody's EL & TPI analysis:	Erste Group Bank AG
CB anchor:	Aa3
CR Assessment:	A1(cr)
Adjusted BCA / SUR:	baa1 / A2
Unsecured claim used for Moody's EL analysis:	Yes



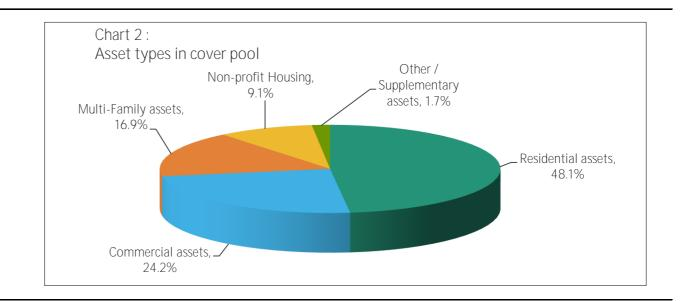
II. Value of the Cover Pool

Collateral quality

Collateral Score:	13.5%
Collateral Score excl. systemic risk:	13.5%

Cover Pool losses

00101100110000		
Collateral Risk (Collateral Score post-haircut):	9.0%	40%
Market Risk:	13.6%	60%
	22.6%	100%



III. Over-Collateralisation Levels

(notes 2 & 3) Over-Collateralisation (OC) figures presented below can include Eligible and Non-Eligible collateral.

Over-Collateralisation levels are provided on any of the following: nominal basis or unstressed NPV basis or on stressed NPV basis.

Current situation

Committed OC (NPV):	2.0%
Current OC (Unstressed NPV):	19.2%
Current OC (Onstressed W.V).	77.270
OC consistent with current rating (note 4)	13.5%

Current OC according to the Austrian Mortgage Bank Act's issuance limit is 9.5%

Sensitivity scenario CB anchor

	OC consistent with current rating		
Scenario 1: CB anchor is lowered by	1 notch	17.5%	

IV. Timely Payment Indicator & TPI Leeway

Erste Group Bank AG - Mortgage Covered Bonds

Timely Payment Indicator (TPI):	Probable
TPI Leeway:	3

Extract from TPI table

CB Anchor	Probable
Aaa	Aaa
Aa1	Aaa
Aa2	Aaa
Aa3	Aaa
A1	Aaa
A2	Aaa
A3	Aaa
Baa1	Aa1

Legal framework

Does a specific covered bond law apply for this programme:	Yes
Main country in which collateral is based:	Austria
Country in which issuer is based:	Austria

Timely payment

Refinancing period for principal payments of 6 months or greater:	No
Liquidity reserve to support timely payments on all issuances:	No

(note 1) The data reported in this PO is based on information provided by the issuer and may include certain assumptions made by Moody's. Moody's accepts no responsibility for the information provided to it and, whilst it believes the assumptions it has made are reasonable, cannot guarantee that they are or will remain accurate. Although Moody's encourages all issuers to provide reporting data in a consistent manner, there may be differences in the way that certain data is categorised by issuers. The data reporting template (which Issuers are requested to use) is available on request. Credit ratings, TPI and TPI Leeway shown in this PO are as of publication date.

(note 2) This assumes the Covered Bonds rating is not constrained by the TPI. Also to the extent rating assumptions change following a downgrade or an upgrade of the Issuer, the necessary OC stated here may also change. This is especially significant in the case of CR assessments of A3(cr) or Baa1(cr), as the necessary OC following a 1 notch downgrade may then be substantially higher than the amount suggested here as market risks are considered more critically by Moody's at this time. In any event, the necessary OC amounts stated here are subject to change at anytime at Moody's discretion.

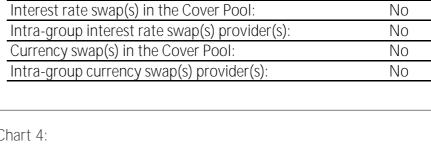
(note 3) This is the minimum OC calculated to be consistent with the current rating under Moody's expected loss model. However, the level of OC consistent with a given rating level may differ from this amount where ratings are capped under the TPI framework and, for example, where committee discretion is applied.

(note 4) The OC consistent with the current rating is the minimum level of over-collateralisation which is necessary to support the covered bond rating at its current level on the basis of the pool as per the cut-off date. The sensitivity run is based on certain assumptions, including that the Covered Bonds rating is not constrained by the TPI. Further, this sensitivity run is a model output only and therefore a simplification as it does not take into account certain assumptions that may change as an issuer is downgraded, and as a result the actual OC number consistent with the current rating may be higher than shown. The OC required may also differ from the model output in situations when committee discretion is applied. In any event, the OC amounts stated here are subject to change at any time at Moody's discretion.

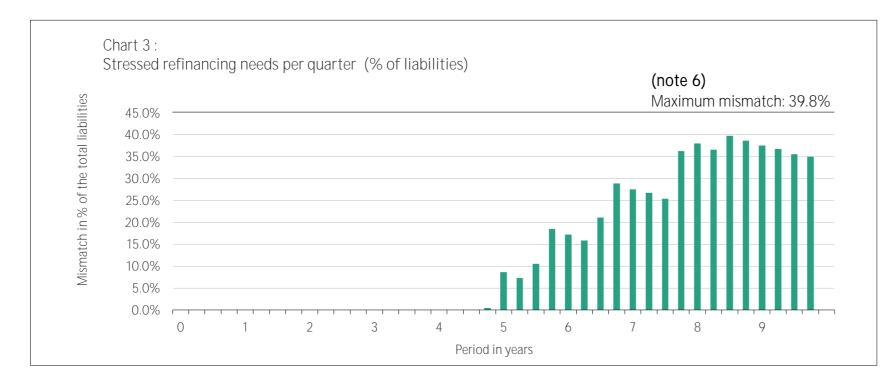
V. Asset Liability Profile

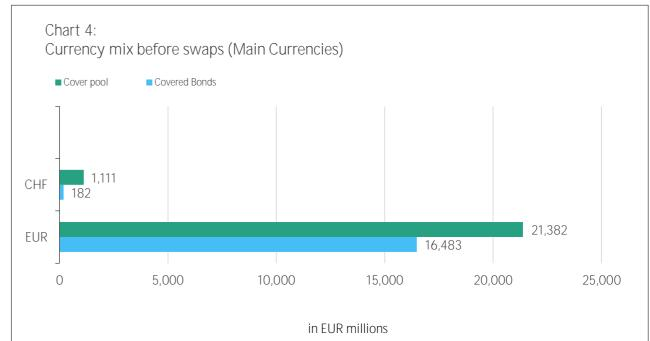
Interest Rate & Duration Mismatch (note 5)

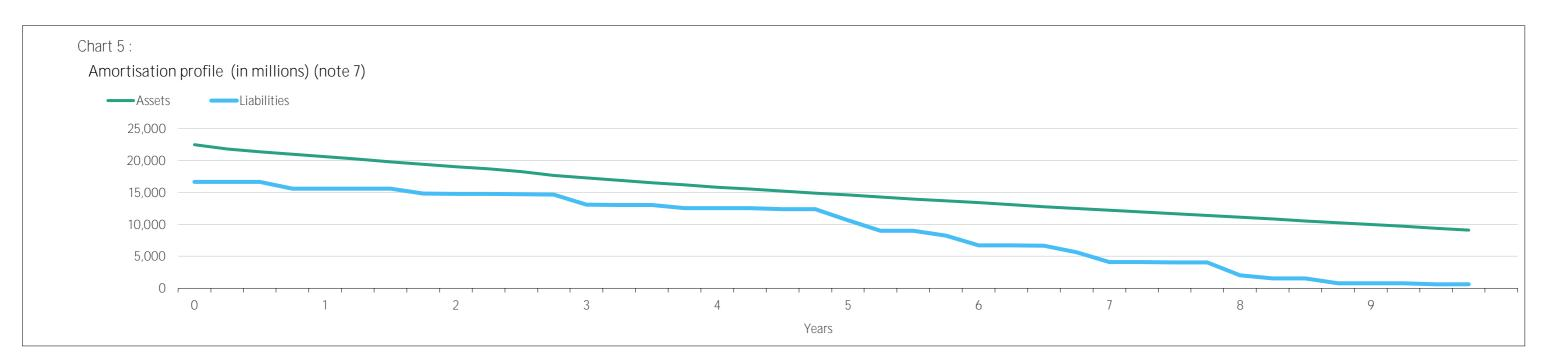
interest Nate & Duration Mismatch (note 5)	
Fixed rate assets in the cover pool:	40.2%
Fixed rate covered bonds outstanding:	49.9%
WAL of outstanding covered bonds:	5.6 years
WAL of the cover pool:	9.3 years



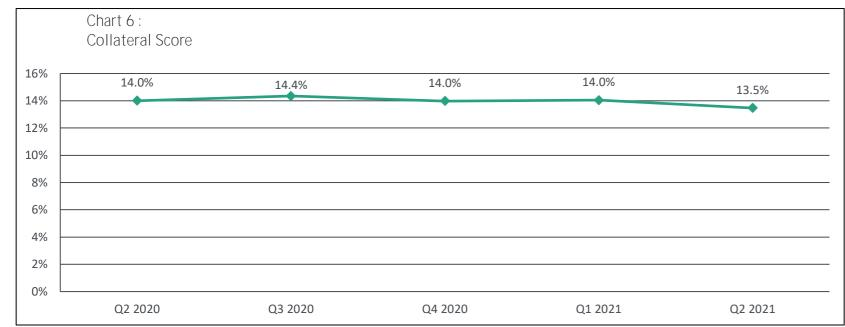
Swap Arrangements

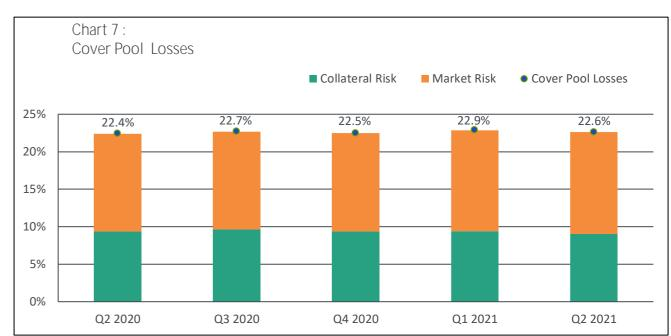


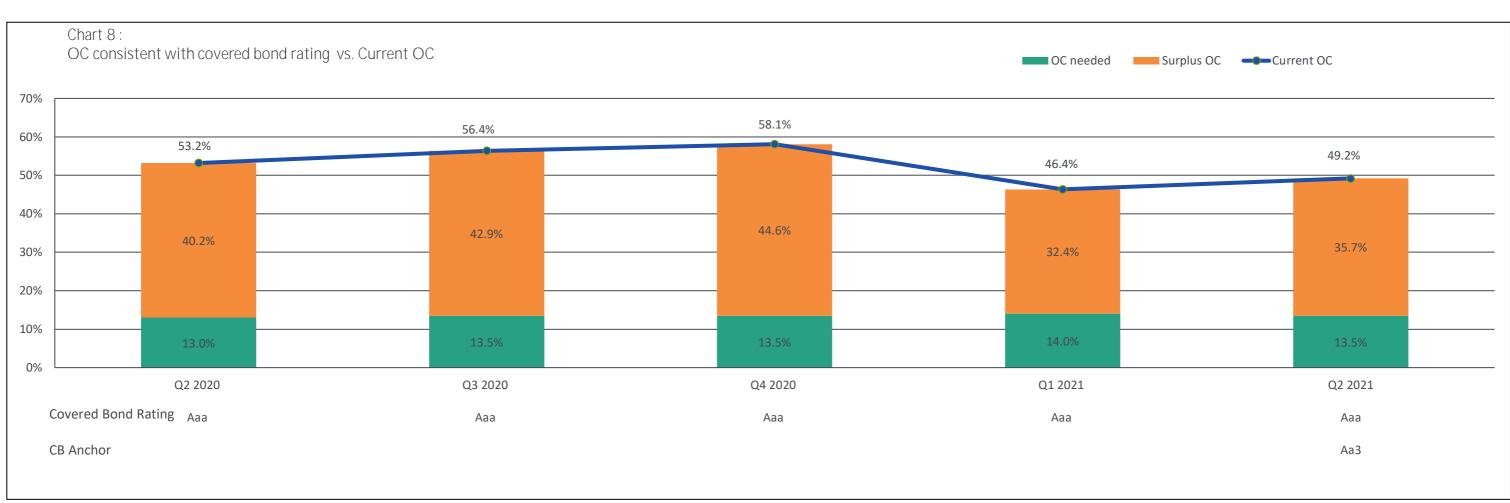




VI. Performance Evolution







This publication does not announce a credit rating action. For any credit ratings referenced in this publication, please see the ratings tab on the issuer/entity page on www.moodys.com for the most updated credit rating action information and rating history.

VII. Cover Pool Information - Residential Assets EUR

Overview

Asset type:	Residential
Asset balance:	9,809,926,431
Average loan balance:	128,246
Number of loans:	76,493
Number of borrowers:	66,064
Number of properties:	101,237
WA remaining term (in months):	245
WA seasoning (in months):	56

Details on LTV

WA unindexed LTV	73.2%
WA Indexed LTV:	68.9%
Valuation type:	Lending Value
LTV threshold:	n/a
Junior ranks:	n/d
Loans with Prior Ranks:	23.3%

Specific Loan and Borrower characteristics

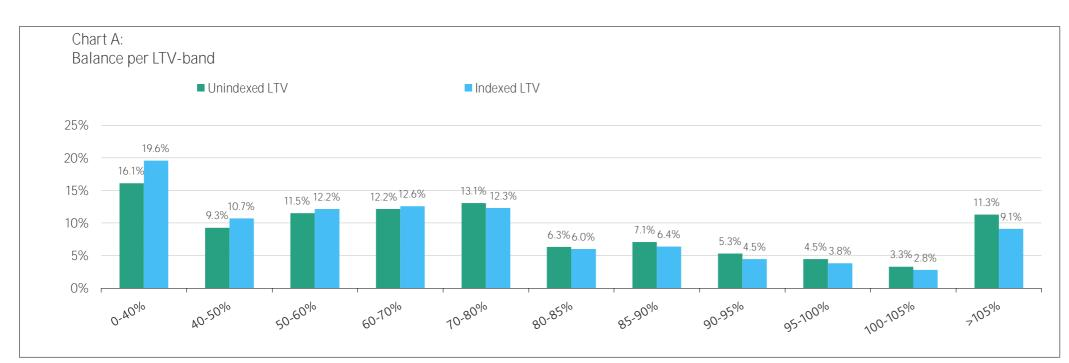
Loans with an external guarantee in addition to a mortgage:	n/a
Interest only Loans	2.7%
Loans for second homes / Vacation:	0.0%
Buy to let loans / Non owner occupied properties:	0.0%
Limited income verified:	n/d
Adverse credit characteristics (**)	n/d

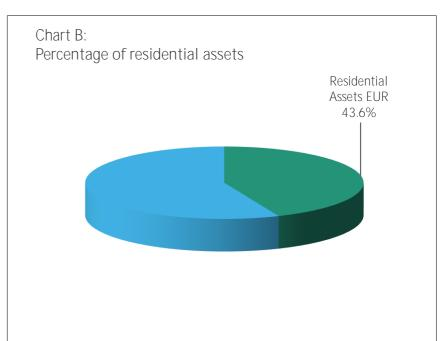
Performance

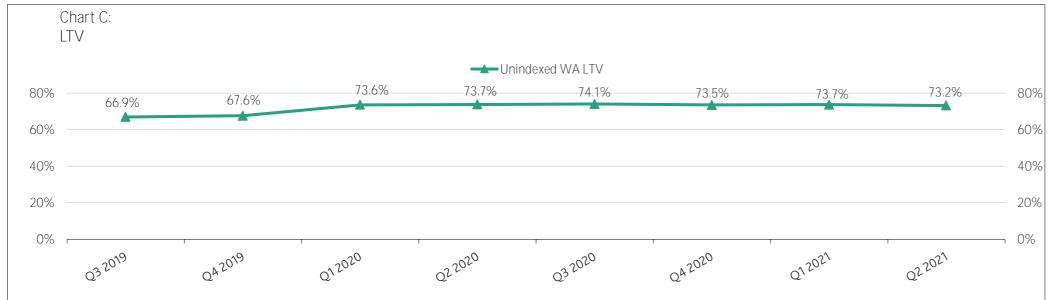
Loans in arrears (≥ 2months - < 6months):	0.0%
Loans in arrears (≥ 6months - < 12months):	0.0%
Loans in arrears (≥ 12months):	0.0%
Loans in a foreclosure procedure:	0.0%

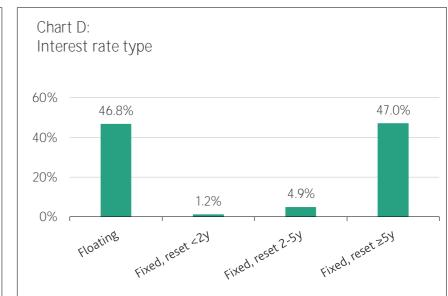
Multi-Family Properties

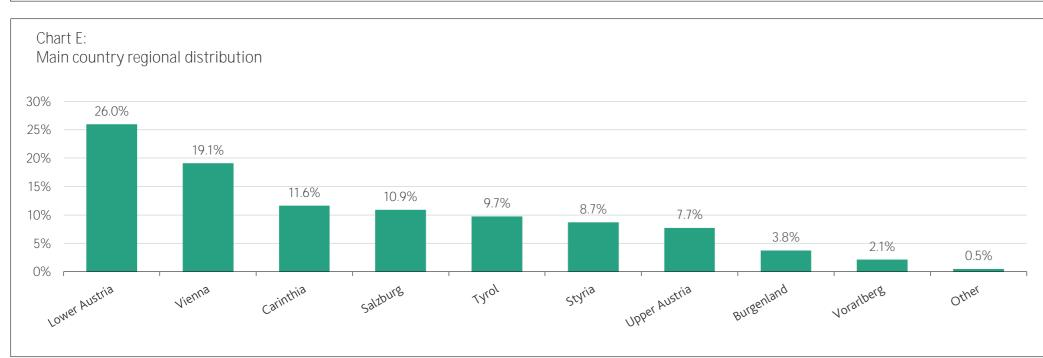
Watti Failing Froperties	
Loans to tenants of tenant-owned Housing Cooperatives:	n/a
Other type of Multi-Family loans (***)	n/a

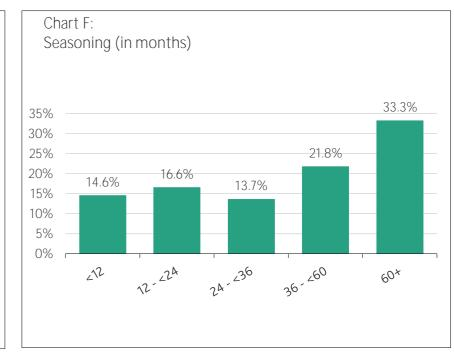












VIII. Cover Pool Information - Residential Assets CHF

Overview

Asset type:	Residential
Asset balance:	1,014,422,190
Average loan balance:	177,347
Number of loans:	5,720
Number of borrowers:	5,403
Number of properties:	7,129
WA remaining term (in months):	107
WA seasoning (in months):	181

Details on LTV

WA unindexed LTV	69.0%
WA Indexed LTV:	59.3%
Valuation type:	Lending Value
LTV threshold:	n/a
Junior ranks:	n/d
Loans with Prior Ranks:	42.5%

Specific Loan and Borrower characteristics

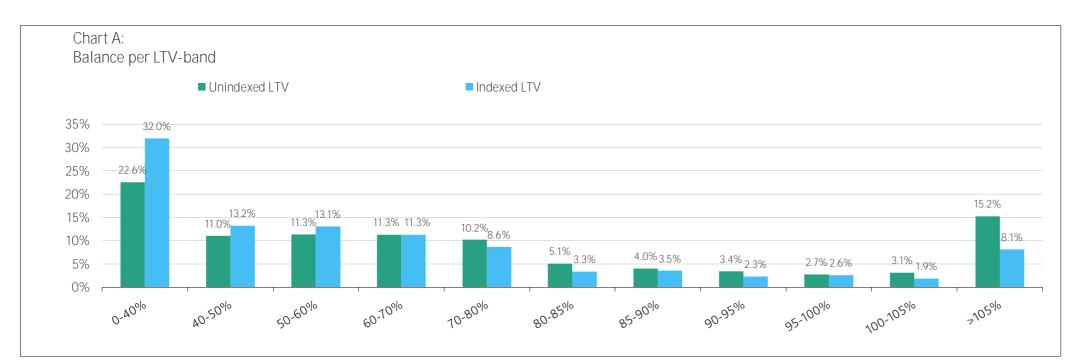
Loans with an external guarantee in addition to a mortgage:	n/a
Interest only Loans	90.1%
Loans for second homes / Vacation:	0.0%
Buy to let loans / Non owner occupied properties:	0.0%
Limited income verified:	n/d
Adverse credit characteristics (**)	n/d

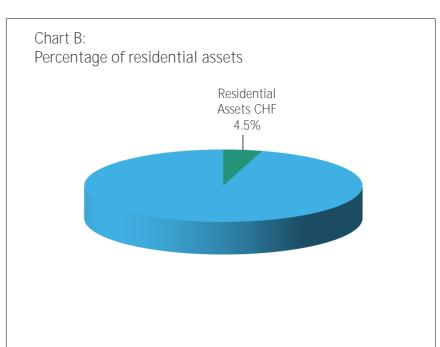
Performance

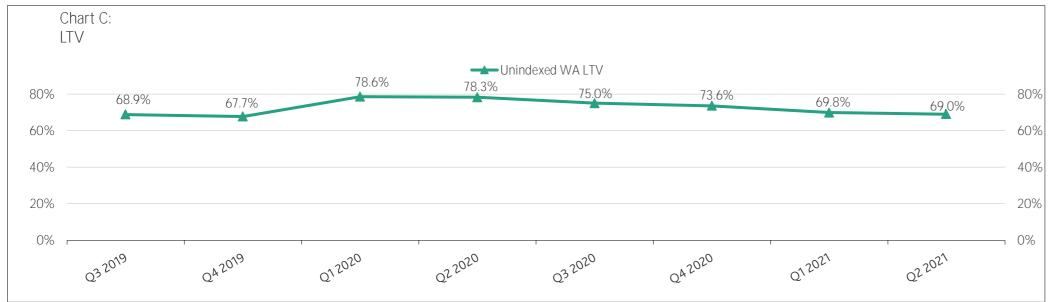
	Loans in arrears (≥ 2months - < 6months):	0.0%
	Loans in arrears (≥ 6months - < 12months):	0.0%
•	Loans in arrears (≥ 12months):	0.0%
	Loans in a foreclosure procedure:	0.0%

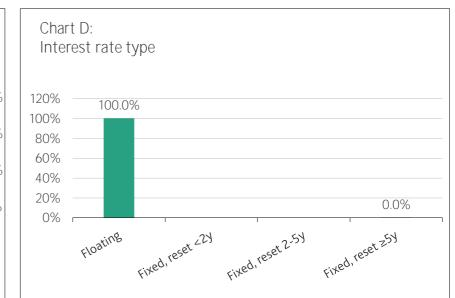
Multi-Family Properties

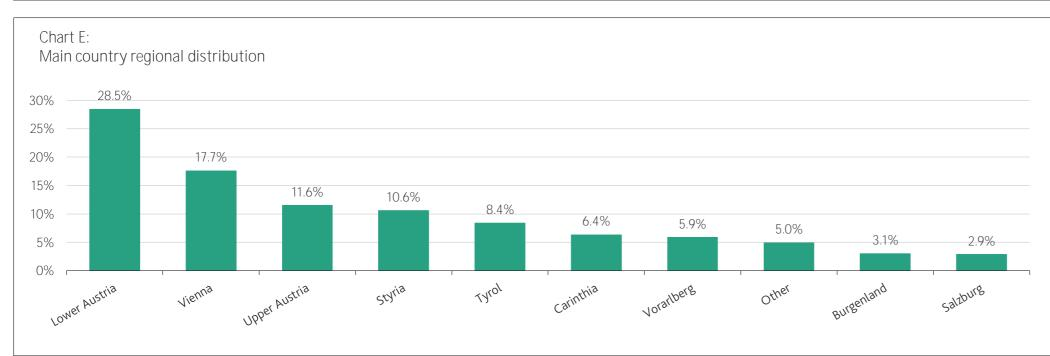
Water Farming Fro portion	
Loans to tenants of tenant-owned Housing Cooperatives:	n/a
Other type of Multi-Family loans (***)	n/a

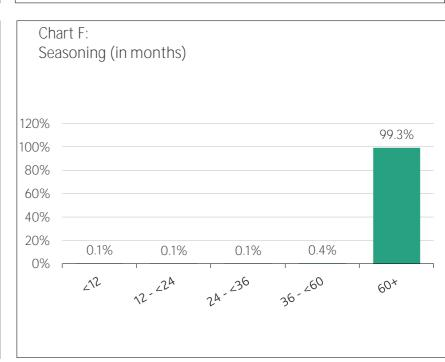












IX. Cover Pool Information - Non-profit Housing

Overview

Asset type:	Residential
Asset balance:	2,053,535,421
Average loan balance:	777,854
Number of loans:	2,640
Number of borrowers:	118
Number of properties:	5,071
WA remaining term (in months):	228
WA seasoning (in months):	97

Details on LTV

WA unindexed LTV	48.1%
WA Indexed LTV:	47.9%
Valuation type:	Lending Value
LTV threshold:	n/a
Junior ranks:	n/d
Loans with Prior Ranks:	28.2%

Specific Loan and Borrower characteristics

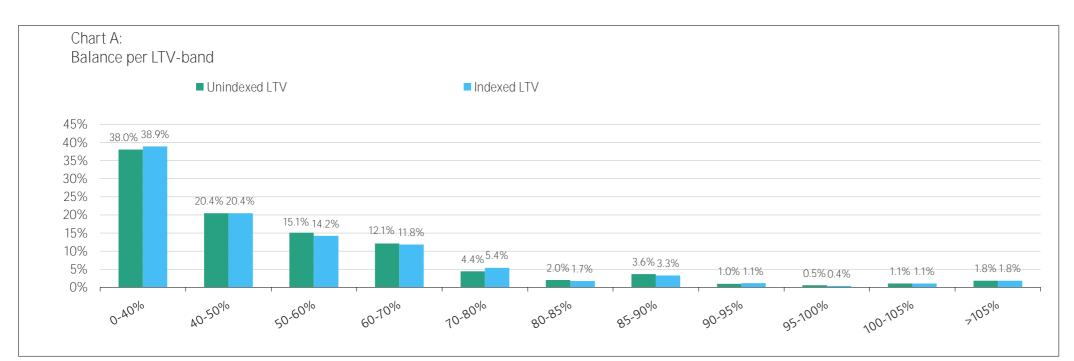
Loans with an external guarantee in addition to a mortgage:	n/a
Interest only Loans	0.8%
Loans for second homes / Vacation:	0.0%
Buy to let loans / Non owner occupied properties:	97.8%
Limited income verified:	n/d
Adverse credit characteristics (**)	n/d

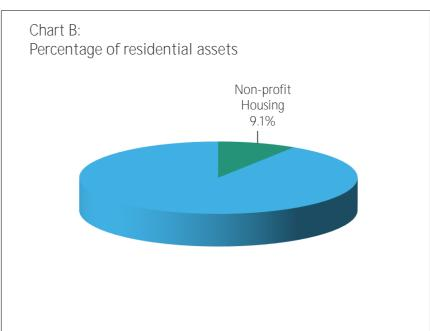
Performance

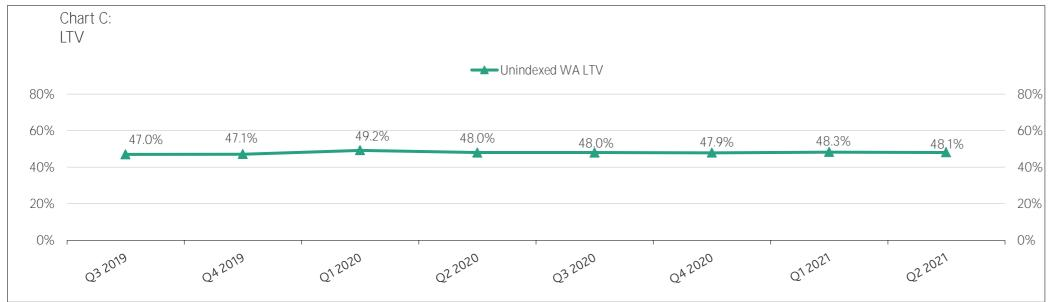
Loans in arrears (≥ 2months - < 6months):	0.0%
Loans in arrears (≥ 6months - < 12months):	0.0%
Loans in arrears (≥ 12months):	0.0%
Loans in a foreclosure procedure:	0.0%

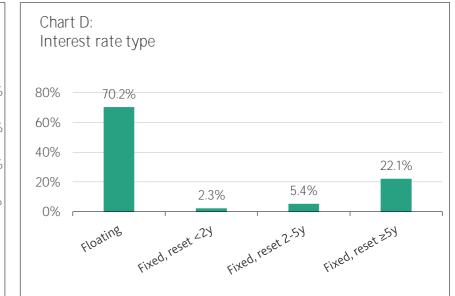
Multi-Family Properties

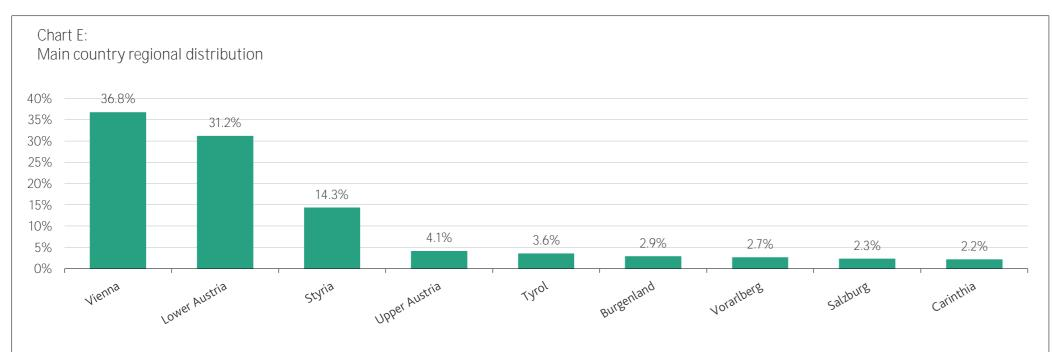
matt rannig responses	
Loans to tenants of tenant-owned Housing Cooperatives:	n/a
Other type of Multi-Family loans (***)	n/a













COVERED BONDS MOODY'S INVESTORS SERVICE

X. Cover Pool Information - Commercial Assets

\circ	/erv	014
	/PI V	ι⇔νν
0	/ CI V	100

Asset type:	Commercial
Asset balance:	9,227,959,445
Average loan balance:	612,624
Number of loans:	15,063
Number of borrowers:	9,224
Largest 10 borrowers:	9.1%
Number of properties:	29,869
Main countries:	Austria (95.4%), Others - EEA (4.6%)

$C = c = c \cdot f$		0 10 0	Borrower		!-+!
SNACIII	ic i oan	ann	ROTTOWAL	Characti	20161106
	ic Louii	ana		Gridi de ti	<i>></i> 1 13 1163

openine zean and benefit of analysis in the	
Bullet loans:	21.4%
Main currencies:	EUR (99.0%)
Fixed rate loans:	30.7%
Non-recourse to sponsor/initiator:	0.0%

Details on Loan Underwriting

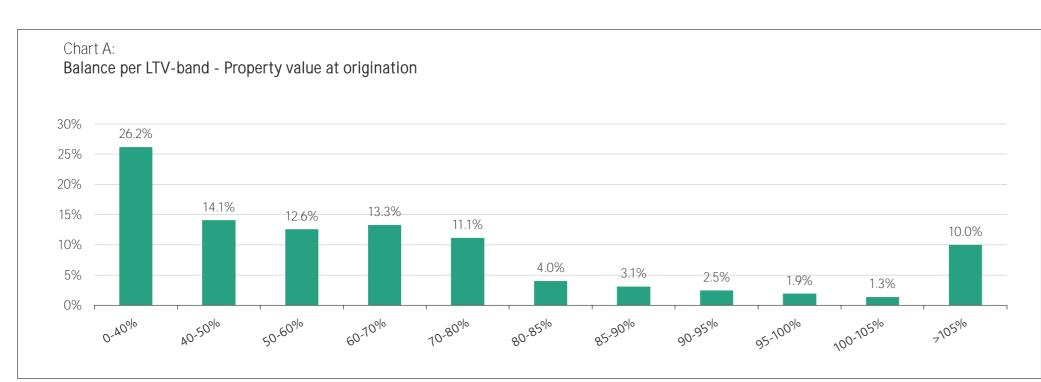
WA DSCR:	n/o
WA loan seasoning (in months):	47
WA remaining term (in months):	 155

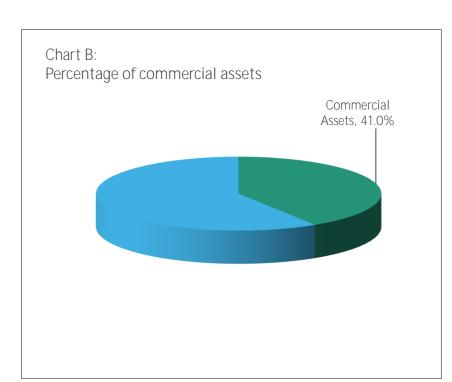
Details on LTV

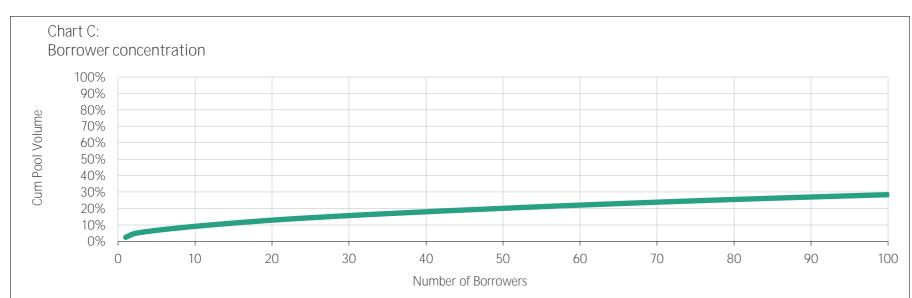
WA LTV(*):	67.4%
WA Current LTV(**):	67.0%
Valuation type:	Lending Value
LTV Threshold:	n/a

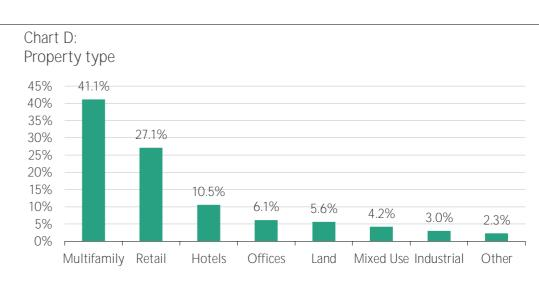
Performance

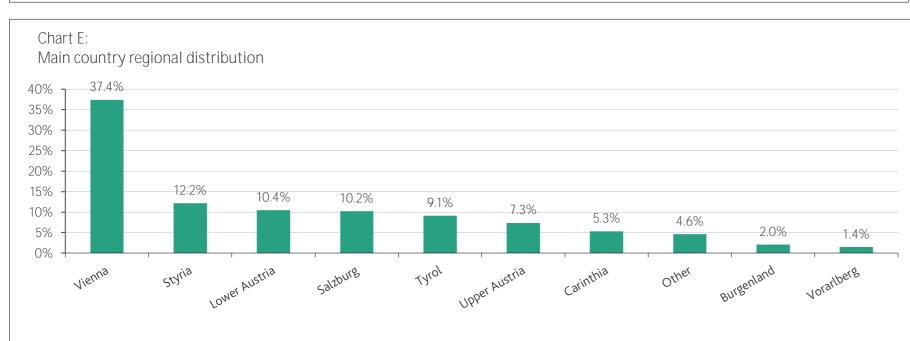
Loans in arrears ≥ 2 months:	0.0%	
Loans in a foreclosure procedure:	0.0%	

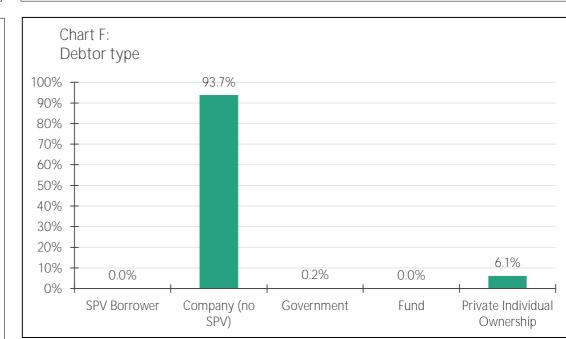


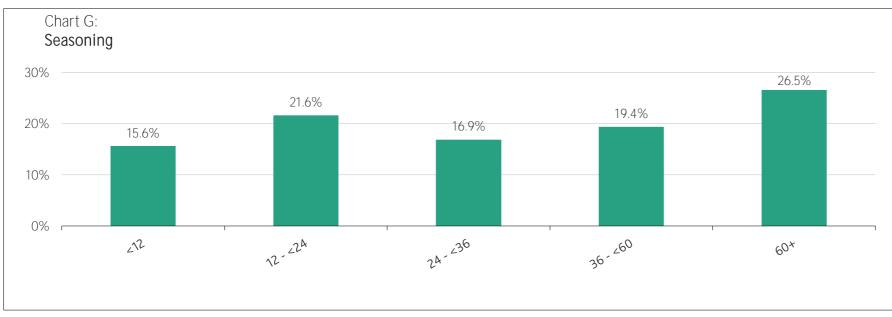


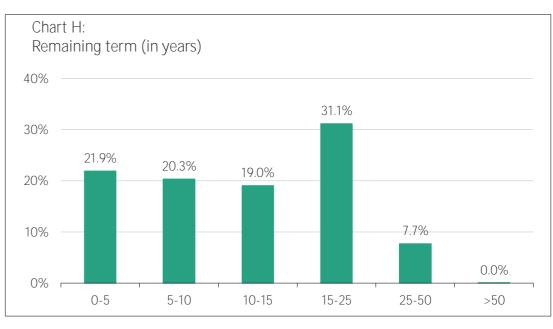


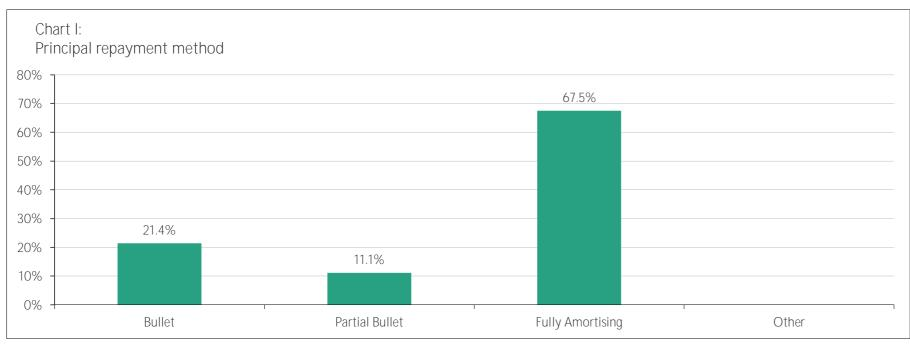


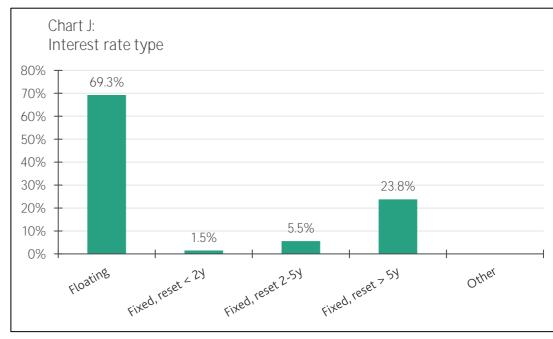












(note *) Based on whole loan and property value at origination. (note **) Based on whole loan and updated property value.


XI. Cover Pool Information - Supplementary Assets

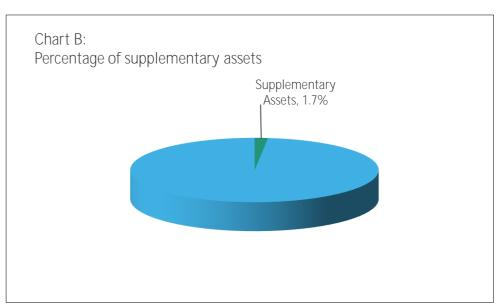
Overview


Asset type:	Supplementary Assets
Asset balance:	387,000,000
WA remaining Term (in months):	0
Number of assets:	1
Number of borrowers:	1
Average assets size:	387,000,000
Average exposure to borrowers:	387,000,000

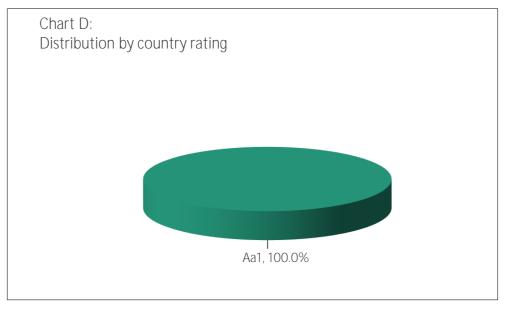
Specific Loan and Borrower characteristics

Repo eligible assets:	0.0%
Percentage of fixed rate assets:	0.0%
Percentage of bullet assets:	0.0%
Assets in non-domestic currency:	0.0%
Performance	
Assets in arrears (≥ 2months - < 6months):	0.0%
Assets in arrears (≥ 6months - < 12months):	0.0%
Assets in arrears (> 12months):	0.0%
Assets in a enforcement procedure:	0.0%









XII. Liabilities Information: Last 50 Issuances

ICINI	Series	0	Outstanding	Issuance	Expected	Legal Final	Interest Rate	•	Principal
ISIN	Number	Currency	Amount	Date	Maturity	Maturity	Type	Coupon	Payment
AT0000A2QBR4	n/d	EUR	2,000,000,000	05/03/2021	05/06/2029	05/06/2030	Floating rate	3M EURIBOR + 0 bps	SOFT BULLET
AT0000A2HB37	n/d	EUR	1,500,000,000	12/06/2020	12/06/2028	12/06/2029	Floating rate	3M EURIBOR + 0 bps	SOFT BULLET
AT0000A2CDT6	n/d	EUR	750,000,000	15/01/2020	15/01/2030	15/01/2031	Fixed rate	0.100%	SOFT BULLET
AT0000A2A6W3	n/d	EUR	500,000,000	11/09/2019	11/09/2029	11/09/2030	Fixed rate	0.010%	SOFT BULLET
AT0000A286W1	n/d	EUR	500,000,000	15/05/2019	15/05/2034	15/05/2035	Fixed rate	0.875%	SOFT BULLET
AT0000A286M2	n/d	EUR	30,000,000	09/05/2019	09/05/2024	09/05/2025	Floating rate	3M EURIBOR + 8 bps	SOFT BULLET
XS1845161790	n/d	EUR	750,000,000	26/06/2018	26/06/2024	26/06/2025	Fixed rate	0.250%	SOFT BULLET
QOXDBA032436	n/d	EUR	20,000,000	27/04/2018	27/04/2027	27/04/2027	Fixed rate	0.840%	HARD BULLET
XS1807495608	n/d	EUR	750,000,000	17/04/2018	17/04/2026	17/04/2027	Fixed rate	0.625%	SOFT BULLET
XS1750974658	n/d	EUR	1,000,000,000	17/01/2018	17/01/2028	17/01/2028	Fixed rate	0.750%	HARD BULLET
XS1550203183	n/d	EUR	750,000,000	18/01/2017	18/01/2027	18/01/2027	Fixed rate	0.625%	HARD BULLET
QOXDBA032360	n/d	EUR	3,000,000	17/11/2016	17/11/2027	17/11/2027	Fixed rate	0.750%	HARD BULLET
AT0000A1LLC8	n/d	EUR	1,500,000,000	27/06/2016	27/09/2026	27/09/2026	Floating rate	3M EURIBOR + 0 bps	HARD BULLET
AT0000A1JVS7	n/d	EUR	10,000,000	29/01/2016	29/01/2031	29/01/2031	Fixed rate	1.360%	HARD BULLET
XS1346557637	n/d	EUR	750,000,000	19/01/2016	19/01/2023	19/01/2023	Fixed rate	0.625%	HARD BULLET
QOXDBA032329	n/d	EUR	10,000,000	11/12/2015	11/12/2028	11/12/2028	Fixed rate	1.383%	HARD BULLET
XS1181448561	n/d	EUR	500,000,000	05/02/2015	05/02/2025	05/02/2025	Fixed rate	0.750%	HARD BULLET
ATOOOOA1AKL4	n/d	EUR	20,000,000	13/11/2014	13/05/2024	13/05/2024	Fixed rate	1.000%	HARD BULLET
QOXDBA028251	n/d	EUR	2,000,000	04/11/2014	04/11/2033	04/11/2033	Fixed rate	2.010%	HARD BULLET
QOXDBA028269	n/d	EUR	5,000,000	04/11/2014	04/11/2033	04/11/2033	Fixed rate	2.010%	HARD BULLET
AT0000A192G4	n/d	EUR	1,000,000	01/08/2014	01/08/2022	01/08/2022	Fixed rate	1.090%	HARD BULLET
AT0000A192J8	n/d	EUR	11,000,000	01/08/2014	01/08/2024	01/08/2024	Fixed rate	1.500%	HARD BULLET
AT0000A191G6	n/d	EUR	21,000,000	28/07/2014	28/07/2024	28/07/2024	Fixed rate	1.430%	HARD BULLET
AT0000A18XH4	n/d	EUR	2,500,000	17/07/2014	30/12/2029	30/12/2029	Fixed rate	2.150%	HARD BULLET
AT0000A17ZV2	n/d	EUR	1,000,000,000	21/05/2014	21/05/2026	21/05/2026	Floating rate	3M EURIBOR + 0 bps	HARD BULLET
AT0000A17ZX8	n/d	EUR	800,000,000	21/05/2014	21/05/2024	21/05/2024	Floating rate	3M EURIBOR + 0 bps	HARD BULLET
AT0000A17ZZ3	n/d	EUR	1,500,000,000	21/05/2014	21/05/2027	21/05/2027	Floating rate	3M EURIBOR + 0 bps	HARD BULLET
AT0000A17AQ5	n/d	EUR	5,000,000	24/04/2014	25/04/2022	25/04/2022	Fixed rate	2.100%	HARD BULLET
AT0000A16TM6	n/d	EUR	12,500,000	25/03/2014	25/03/2024	25/03/2024	Floating rate	3M EURIBOR + 20 bps	HARD BULLET
QOXDBA028186	n/d	EUR	5,000,000	16/01/2014	16/01/2034	16/01/2034	Fixed rate	3.070%	HARD BULLET
QOXDBA028194	n/d	EUR	5,000,000	16/01/2014	16/01/2034	16/01/2034	Fixed rate	2.890%	HARD BULLET
QOXDBA028202	n/d	EUR	15,000,000	16/01/2014	16/01/2034	16/01/2034	Fixed rate	2.890%	HARD BULLET
AT000B120340	n/d	EUR	35,000,000	19/12/2013	19/12/2023	19/12/2023	Fixed rate	2.125%	HARD BULLET
QOXDBA028160	n/d	EUR	15,000,000	13/11/2013	15/12/2028	15/12/2028	Fixed rate	3.000%	HARD BULLET
QOXDBA028145	n/d	EUR	10,000,000	12/11/2013	15/12/2033	15/12/2033	Fixed rate	3.010%	HARD BULLET
QOXDBA028012	n/d	EUR	20,000,000	24/10/2013	24/10/2025	24/10/2025	Fixed rate	2.525%	HARD BULLET
QOXDBA028020	n/d	EUR	12,000,000	24/10/2013	24/10/2025	24/10/2025	Fixed rate	2.525%	HARD BULLET
QOXDBA028038	n/d	EUR	5,000,000	24/10/2013	24/10/2025	24/10/2025	Fixed rate	2.525%	HARD BULLET
QOXDBA028046	n/d	EUR	5,000,000	24/10/2013	24/10/2025	24/10/2025	Fixed rate	2.525%	HARD BULLET
QOXDBA028053	n/d	EUR	5,000,000	24/10/2013	24/10/2025	24/10/2025	Fixed rate	2.525%	HARD BULLET
QOXDBA028061	n/d	EUR	3,000,000	24/10/2013	24/10/2025	24/10/2025	Fixed rate	2.525%	HARD BULLET
QOXDBA027915	n/d	EUR	32,000,000	14/10/2013	14/10/2025	14/10/2025	Fixed rate	2.520%	HARD BULLET
QOXDBA027923	n/d	EUR	15,000,000	14/10/2013	14/10/2025	14/10/2025	Fixed rate	2.520%	HARD BULLET
QOXDBA027931	n/d	EUR	14,000,000	14/10/2013	14/10/2025	14/10/2025	Fixed rate	2.520%	HARD BULLET
QOXDBA027949	n/d	EUR	5,000,000	14/10/2013	14/10/2025	14/10/2025	Fixed rate	2.520%	HARD BULLET
QOXDBA027956	n/d	EUR	3,000,000	14/10/2013	14/10/2025	14/10/2025	Fixed rate	2.520%	HARD BULLET
QOXDBA027964	n/d	EUR	1,000,000	14/10/2013	14/10/2025	14/10/2025	Fixed rate	2.520%	HARD BULLET
QOXDBA027972	n/d	EUR	1,000,000	14/10/2013	14/10/2025	14/10/2025	Fixed rate	2.520%	HARD BULLET
QOXDBA027980	n/d	EUR	1,000,000	14/10/2013	14/10/2025	14/10/2025	Fixed rate	2.520%	HARD BULLET
QOXDBA027998	n/d	EUR	1,000,000	14/10/2013	14/10/2025	14/10/2025	Fixed rate	2.520%	HARD BULLET

Erste Group Bank AG - Mortgage Covered Bonds Page 8

© 2021 Moody's Corporation, Moody's Investors Service, Inc., Moody's Analytics, Inc. and/or their licensors and affiliates (collectively, "MOODY'S"). All rights reserved.

CREDIT RATINGS ISSUED BY MOODY'S CREDIT RATINGS AFFILIATES ARE THEIR CURRENT OPINIONS OF THE RELATIVE FUTURE CREDIT RISK OF ENTITIES, CREDIT COMMITMENTS, OR DEBT -LIKE SECURITIES, AND MATERIALS, PRODUCTS, SERVICES AND INFORMATION PUBLISHED BY MOODY'S (COLLECTIVELY, "PUBLICATIONS") MAY INCLUDE SUCH CURRENT OPINIONS. MOODY'S DEFINES CREDIT RISK AS THE RISK THAT AN ENTITY MAY NOT MEET ITS CONTRACTUAL FINANCIAL OBLIGATIONS AS THEY COME DUE AND ANY ESTIMATED FINANCIAL LOSS IN THE EVENT OF DEFAULT OR IMPAIRMENT. SEE APPLICABLE MOODY'S RATING SYMBOLS AND DEFINITIONS PUBLICATION FOR INFORMATION ON THE TYPES OF CONTRACTUAL FINANCIAL OBLIGATIONS ADDRESSED BY MOODY'S CREDIT RATINGS. CREDIT RATINGS. CREDIT RATINGS DO NOT ADDRESS ANY OTHER RISK, INCLUDING BUT NOT LIMITED TO: LIQUIDITY RISK, MARKET VALUE RISK, OR PRICE VOLATILITY. CREDIT RATINGS, NON-CREDIT ASSESSMENTS ("ASSESSMENTS"), AND OTHER OPINIONS INCLUDED IN MOODY'S PUBLICATIONS ARE NOT STATEMENTS OF CURRENT OR HISTORICAL FACT. MOODY'S PUBLICATIONS MAY ALSO INCLUDE QUANTITATIVE MODEL-BASED ESTIMATES OF CREDIT RISK AND RELATED OPINIONS OR COMMENTARY PUBLISHED BY MOODY'S ANALYTICS, INC. AND/OR ITS AFFILIATES. MOODY'S CREDIT RATINGS, ASSESSMENTS, OTHER OPINIONS AND PUBLICATIONS DO NOT CONSTITUTE OR PROVIDE INVESTMENT OR FINANCIAL ADVICE, AND MOODY'S CREDIT RATINGS, ASSESSMENTS, OTHER OPINIONS AND PUBLICATIONS WITH THE EXPECTATION AND UNDERSTANDING THAT EACH INVESTOR WILL, WITH DUE CARE, MAKE ITS OWN STU

MOODY'S CREDIT RATINGS, ASSESSMENTS, OTHER OPINIONS, AND PUBLICATIONS ARE NOT INTENDED FOR USE BY RETAIL INVESTORS AND IT WOULD BE RECKLESS AND INAPPROPRIATE FOR RETAIL INVESTORS TO USE MOODY'S CREDIT RATINGS, ASSESSMENTS, OTHER OPINIONS OR PUBLICATIONS WHEN MAKING AN INVESTMENT DECISION. IF IN DOUBT YOU SHOULD CONTACT YOUR FINANCIAL OR OTHER PROFESSIONAL ADVISER.

ALL INFORMATION CONTAINED HEREIN IS PROTECTED BY LAW, INCLUDING BUT NOT LIMITED TO, COPYRIGHT LAW, AND NONE OF SUCH INFORMATION MAY BE COPIED OR OTHERWISE REPRODUCED, REPACKAGED, FURTHER TRANSMITTED, TRANSFERRED, DISSEMINATED, REDISTRIBUTED OR RESOLD, OR STORED FOR SUBSEQUENT USE FOR ANY SUCH PURPOSE, IN WHOLE OR IN PART, IN ANY FORM OR MANNER OR BY ANY MEANS WHATSOEVER, BY ANY PERSON WITHOUT MOODY'S PRIOR WRITTEN CONSENT.

MOODY'S CREDIT RATINGS, ASSESSMENTS, OTHER OPINIONS AND PUBLICATIONS ARE NOT INTENDED FOR USE BY ANY PERSON AS A BENCHMARK AS THAT TERM IS DEFINED FOR REGULATORY PURPOSES AND MUST NOT BE USED IN ANY WAY THAT COULD RESULT IN THEM BEING CONSIDERED A BENCHMARK.

All information contained herein is obtained by MOODY'S from sources believed by it to be accurate and reliable. Because of the possibility of human or mechanical error as well as other factors, however, all information contained herein is provided "AS IS" without warranty of any kind. MOODY'S adopts all necessary measures so that the information it uses in assigning a credit rating is of sufficient quality and from sources MOODY'S considers to be reliable including, when appropriate, independent third-party sources. However, MOODY'S is not an auditor and cannot in every instance independently verify or validate information received in the rating process or in preparing its Publications.

To the extent permitted by law, MOODY'S and its directors, officers, employees, agents, representatives, licensors and suppliers disclaim liability to any person or entity for any indirect, special, consequential, or incidental losses or damages whatsoever arising from or in connection with the information contained herein or the use of or inability to use any such information, even if MOODY'S or any of its directors, officers, employees, agents, representatives, licensors or suppliers is advised in advance of the possibility of such losses or damages, including but not limited to: (a) any loss of present or prospective profits or (b) any loss or damage arising where the relevant financial instrument is not the subject of a particular credit rating assigned by MOODY'S.

To the extent permitted by law, MOODY'S and its directors, officers, employees, agents, representatives, licensors and suppliers disclaim liability for any direct or compensatory losses or damages caused to any person or entity, including but not limited to by any negligence (but excluding fraud, willful misconduct or any other type of liability that, for the avoidance of doubt, by law cannot be excluded) on the part of, or any contingency within or beyond the control of, MOODY'S or any of its directors, officers, employees, agents, representatives, licensors or suppliers, arising from or in connection with the information contained herein or the use of or inability to use any such information.

NO WARRANTY, EXPRESS OR IMPLIED, AS TO THE ACCURACY, TIMELINESS, COMPLETENESS, MERCHANTABILITY OR FITNESS FOR ANY PARTICULAR PURPOSE OF ANY CREDIT RATING, ASSESSMENT, OTHER OPINION OR INFORMATION IS GIVEN OR MADE BY MOODY'S IN ANY FORM OR MANNER WHATSOEVER.

Moody's Investors Service, Inc., a wholly-owned credit rating agency subsidiary of Moody's Corporation ("MCO"), hereby discloses that most issuers of debt securities (including corporate and municipal bonds, debentures, notes and commercial paper) and preferred stock rated by Moody's Investors Service, Inc. have, prior to assignment of any credit rating, agreed to pay to Moody's Investors Service also maintain policies and procedures to address the independence of Moody's Investors Service credit rating processes. Information regarding certain affiliations that may exist between directors of MCO and rated entities, and between entities who hold credit ratings from Moody's Investors Service and have also publicly reported to the SEC an ownership interest in MCO of more than 5%, is posted annually at www.moodys.com under the heading "Investor Relations — Corporate Governance — Director and Shareholder Affiliation Policy."

Additional terms for Australia only: Any publication into Australia of this document is pursuant to the Australia Financial Services License of MOODY'S affiliate, Moody's Investors Service Pty Limited ABN 61 003 399 657AFSL 336969 and/or Moody's Analytics Australia Pty Ltd ABN 94 105 136 972 AFSL 383569 (as applicable). This document is intended to be provided only to "wholesale clients" within the meaning of section 761G of the Corporations Act 2001. By continuing to access this document from within Australia, you represent to MOODY'S that you are, or are accessing the document as a representative of, a "wholesale client" and that neither you nor the entity you represent will directly or indirectly disseminate this document or its contents to "retail clients" within the meaning of section 761G of the Corporations Act 2001. MOODY'S credit rating is an opinion as to the creditworthiness of a debt obligation of the issuer, not on the equity securities of the issuer or any form of security that is available to retail investors.

Additional terms for Japan only: Moody's Japan K.K. ("MJKK") is a wholly-owned credit rating agency subsidiary of Moody's Group Japan G.K., which is wholly-owned by Moody's Overseas Holdings Inc., a wholly-owned subsidiary of MCO. Moody's SF Japan K.K. ("MSFJ") is a wholly-owned by Moody's Overseas Holdings Inc., a wholly-owned subsidiary of MCO. Moody's SF Japan K.K. ("MSFJ") is a wholly-owned by Moody's Overseas Holdings Inc., a wholly-owned subsidiary of MCO. Moody's SF Japan K.K. ("MSFJ") is a wholly-owned by Moody's Overseas Holdings Inc., a wholly-owned subsidiary of MCO. Moody's SF Japan K.K. ("MSFJ") is a wholly-owned by Moody's Overseas Holdings Inc., a wholly-owned subsidiary of MCO. Moody's SF Japan K.K. ("MSFJ") is a wholly-owned by Moody's Japan K.K. ("MSFJ") is a wholly-owned subsidiary of MCO. Moody's SF Japan K.K. ("MSFJ") is a wholly-owned by Moody's Overseas Holdings Inc., a wholly-owned subsidiary of MCO. Moody's SF Japan K.K. ("MSFJ") is a wholly-owned by Moody's Dream K.K. ("MSFJ") is a wholly-owned by Moody's Overseas Holdings Inc., a wholly-owned subsidiary of MCO. Moody's SF Japan K.K. ("MSFJ") is a wholly-owned subsidiary of MCO. Moody's SF Japan K.K. ("MSFJ") is a wholly-owned by Moody's Overseas Holdings Inc., a wholly-owned subsidiary of MCO. Moody's SF Japan K.K. ("MSFJ") is a wholly-owned subsidiary of MCO. Moody's SF Japan K.K. ("MSFJ") is a wholly-owned subsidiary of MCO. Moody's SF Japan K.K. ("MSFJ") is a wholly-owned subsidiary of MCO. Moody's SF Japan K.K. ("MSFJ") is a wholly-owned subsidiary of MCO. Moody's SF Japan K.K. ("MSFJ") is a wholly-owned subsidiary of MCO. Moody's SF Japan K.K. ("MSFJ") is a wholly-owned subsidiary of MCO. Moody's SF Japan K.K. ("MSFJ") is a wholly-owned subsidiary of MCO. Moody's SF Japan K.K. ("MSFJ") is a wholly-owned subsidiary of MCO. Moody's SF Japan K.K. ("MSFJ") is a wholly-owned subsidiary of MCO. Moody's SF Japan K.K. ("MSFJ") is a wholly-owned subsidiary of MCO. Moody's SF Japan K.K. ("MSFJ") is a wholly-owned subsidiary of MCO. Moody's

MJKK or MSFJ (as applicable) hereby disclose that most issuers of debt securities (including corporate and municipal bonds, debentures, notes and commercial paper) and preferred stock rated by MJKK or MSFJ (as applicable) have, prior to assignment of any credit rating, agreed to pay to MJKK or MSFJ (as applicable) for credit ratings opinions and services rendered by it fees ranging from JPY125,000 to approximately JPY550,000,000.

MJKK and MSFJ also maintain policies and procedures to address Japanese regulatory requirements

